ARE YOU ROAD READY?

THE FLEET LOCATE ELD ROADSIDE INSPECTION GUIDE WILL HELP YOU ON YOUR WAY.





Online

supportdesk@eldmandate.biz

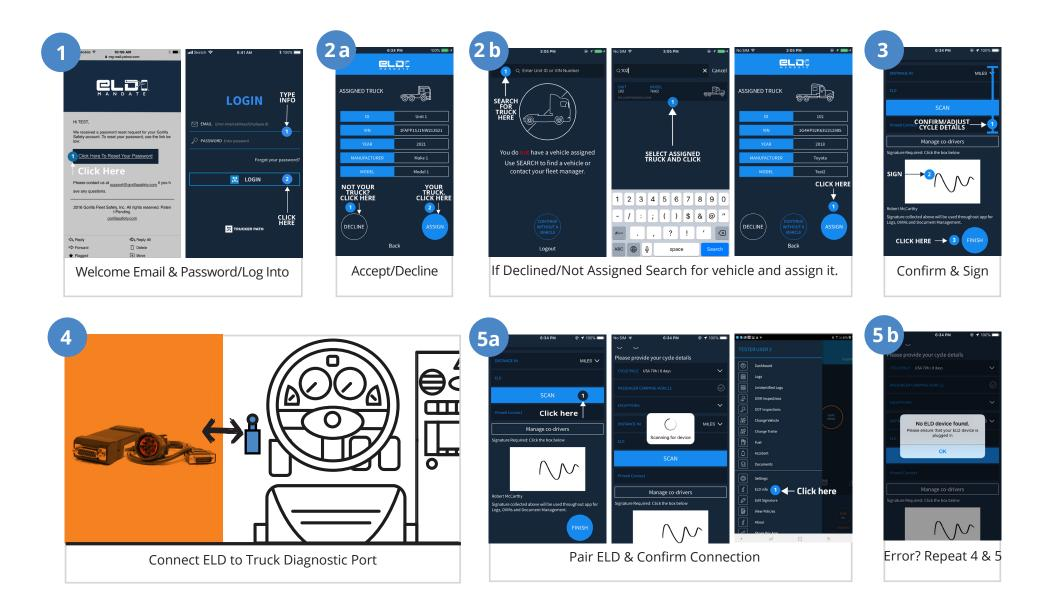


Sales Phone Number 1-800-601-4511

FLEET LOCATE ELD ROADSIDE INSPECTION GUIDE

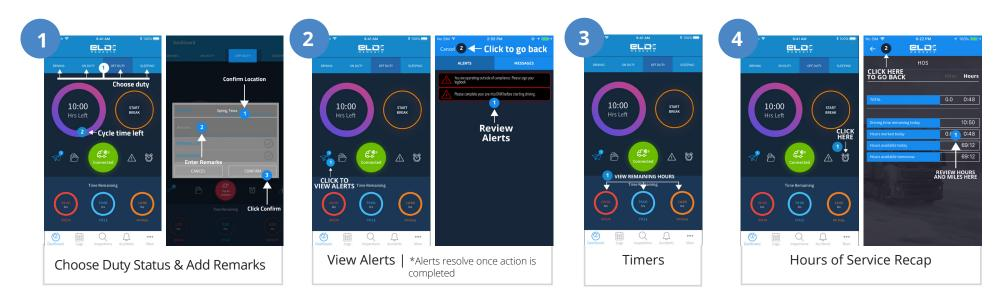


HOW TO SET UP YOUR ELD

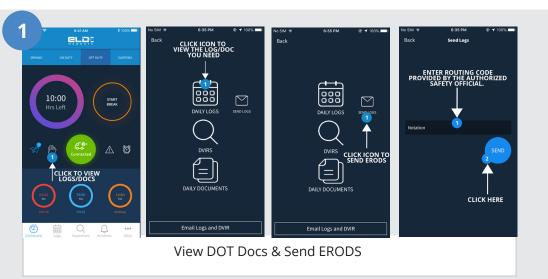


DASHBOARD & DAILY LOGS



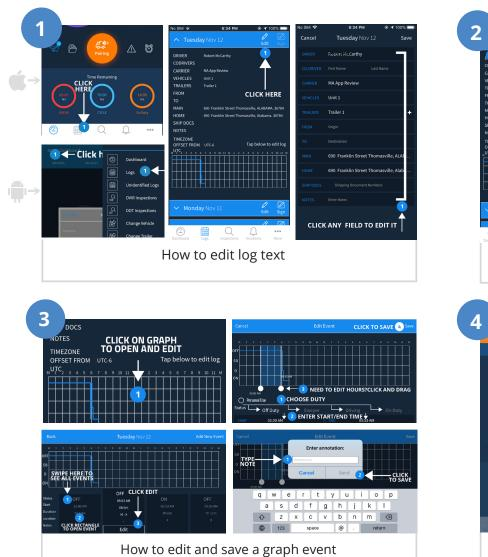


HOW TO TRANSFER ERODS





USING DAILY LOGS





Accept unidentified logs/fleet manager

How to report malfunctions and recordkeeping procedures

- Note the malfunction of the ELD and provide written notice of the malfunction to the motor carrier within 24 hours
- Reconstruct the record of duty status for the current 24-hour period and the previous 7 consecutive days, and record the records of duty status on graphgrid paper logs
- 3. Continue to manually prepare a record of duty status until the ELD is serviced and brought back into compliance
- 4. Compliance Malfunction Codes:• PWCM Power
 - ESCM Engine Synchronization
 - TCM Timing
 - PCM Positioning
 - DRCM Data Recording
 - DTCM Data Transfer
 - O Other.

Vehicle # :	MM/DD/YY :		Drive State
Trailer #(s):	Day's Total Miles:		Drive
Name of Carrier(s):	Drivers Signature:		Co-D
Main Office Address:	Name of Co-Driver:		ELD I
		1	FLD

	Μ	1	1	2	3	4 :	5	6	78	3 9	91	01	1 1	۰ ۱	1 2	2 3	3 4	1	56	57	7 8	3 9	91	0 .	11	M TOTAL HOURS	
OFF DUTY			. .																								
SLEEPER			. .									ı lı															
DRIVING							1	
ON DUTY															, li												

Shipping Documents # :





Online

supportdesk@eldmandate.biz | eldmandate.biz

Time Zone Offset from UTC

File Comment

Drivers License

ers License ers ID Driver ID ID ELD Manufacturer ELD Malfunction Indicators USDOT # Time Zone 24 Starting Time Data Diagnostic Indicators Start/End Odometer Start/End Engine Hours Print/Display Date Truck Tractor VIN Exempt Driver Status Unidentified Driver Records **Current Location**

Vehicle # :	MM/DD/YY :	
Trailer #(s):	Day's Total Miles:	
Name of Carrier(s):	Drivers Signature:	
Main Office Address:	Name of Co-Driver:	

	Μ	1		2	3 4	4 (5 (⁵	78	3 9	91	01	1 1	N 1	2	2 3	3 4	4	5 (6 7	7 8	3 9	9 1	0	11	Μ	TOTAL HOURS
OFF DUTY													
SLEEPER			. İ.				111															
DRIVING																											
ON DUTY															111												

Remarks			

Shipping Documents # :



Get In Touch
1-800-601-4511

Online supportdesk@eldmandate.biz | eldmandate.biz

Time Zone Off-

Drivers License State Drivers ID Co-Driver ID ELD ID ELD Manufacturer ELD Malfunction Indicators USDOT # Time Zone 24 Starting Time Data Diagnostic Indicators Start/End Odometer Start/End Engine Hours Print/Display Date Truck Tractor VIN

Exempt Driver Status

Drivers License

#

Unidentified Driver Records

Current Location

File Comment

Vehicle # :	MM/DD/YY :	Driver: State
Trailer #(s):	Day's Total Miles:	Driver
Name of Carrier(s):	Drivers Signature:	Co-Dri
Main Office Address:	Name of Co-Driver:	ELD ID
		FLD M

	М	1		2	3	4 (5 (6 7	78	3 9	91	01	1 1	۰ ۱	2	2 3	3 4	1	56	37	7 8	3 9	Э 1	0	11	М	TOTAL HOURS
OFF DUTY			. .																								
SLEEPER																											
DRIVING												1	
ON DUTY			. .																								

Remarks			

Shipping Documents # :



Get In Touch
1-800-601-4511

Online

supportdesk@eldmandate.biz | eldmandate.biz

Time Zone Offset from UTC

File Comment

Drivers License # rs License rs ID iver ID ELD Manufacturer ELD Malfunction Indicators USDOT # Time Zone 24 Starting Time Data Diagnostic Indicators Start/End Odometer Start/End Engine Hours Print/Display Date Truck Tractor VIN Exempt Driver Status Unidentified Driver Records **Current Location**

Vehicle # :	MM/DD/YY :	
Trailer #(s):	Day's Total Miles:	
Name of Carrier(s):	Drivers Signature:	
Main Office Address:	Name of Co-Driver:	

	Μ	1		2	3 4	4 (5 (⁵	78	3 9	91	01	1 1	N 1	2	2 3	3 4	4	5 (6 7	7 8	3 9	9 1	0	11	Μ	TOTAL HOURS
OFF DUTY													
SLEEPER			. İ.				111															
DRIVING																											
ON DUTY															111												

Remarks			

Shipping Documents # :



Get In Touch
1-800-601-4511

Online supportdesk@eldmandate.biz | eldmandate.biz

Time Zone Off-

Drivers License State Drivers ID Co-Driver ID ELD ID ELD Manufacturer ELD Malfunction Indicators USDOT # Time Zone 24 Starting Time Data Diagnostic Indicators Start/End Odometer Start/End Engine Hours Print/Display Date Truck Tractor VIN

Exempt Driver Status

Drivers License

#

Unidentified Driver Records

Current Location

File Comment

Vehicle # :	MM/DD/YY :	Driver: State
Trailer #(s):	Day's Total Miles:	Driver
Name of Carrier(s):	Drivers Signature:	Co-Dri
Main Office Address:	Name of Co-Driver:	ELD ID
		FLD M

	М	1		2	3	4 (5 (6 7	78	3 9	91	01	1 1	۰ ۱	2	2 3	3 4	1	56	37	7 8	3 9	Э 1	0	11	М	TOTAL HOURS
OFF DUTY			. .																								
SLEEPER																											
DRIVING												1	
ON DUTY			. .																								

Remarks			

Shipping Documents # :



Get In Touch
1-800-601-4511

Online

supportdesk@eldmandate.biz | eldmandate.biz

Time Zone Offset from UTC

File Comment

Drivers License # rs License rs ID iver ID ELD Manufacturer ELD Malfunction Indicators USDOT # Time Zone 24 Starting Time Data Diagnostic Indicators Start/End Odometer Start/End Engine Hours Print/Display Date Truck Tractor VIN Exempt Driver Status Unidentified Driver Records **Current Location**

Vehicle # :	MM/DD/YY :	
Trailer #(s):	Day's Total Miles:	
Name of Carrier(s):	Drivers Signature:	
Main Office Address:	Name of Co-Driver:	

	Μ	1		2	3 4	4 (5 (⁵	78	3 9	91	01	1 1	N 1	2	2 3	3 4	4	5 (6 7	7 8	3 9	9 1	0	11	Μ	TOTAL HOURS
OFF DUTY													
SLEEPER			. İ.				111															
DRIVING																											
ON DUTY															111												

Remarks			

Shipping Documents # :



Get In Touch
1-800-601-4511

Online supportdesk@eldmandate.biz | eldmandate.biz

Time Zone Off-

Drivers License State Drivers ID Co-Driver ID ELD ID ELD Manufacturer ELD Malfunction Indicators USDOT # Time Zone 24 Starting Time Data Diagnostic Indicators Start/End Odometer Start/End Engine Hours Print/Display Date Truck Tractor VIN

Exempt Driver Status

Drivers License

#

Unidentified Driver Records

Current Location

File Comment

Vehicle # :	MM/DD/YY :	Driver: State
Trailer #(s):	Day's Total Miles:	Driver
Name of Carrier(s):	Drivers Signature:	Co-Dri
Main Office Address:	Name of Co-Driver:	ELD ID
		FLD M

	М	1		2	3	4 (5 (6 7	78	3 9	91	01	1 1	۰ ۱	2	2 3	3 4	1	56	37	7 8	3 9	Э 1	0	11	М	TOTAL HOURS
OFF DUTY			. .																								
SLEEPER																											
DRIVING												1	
ON DUTY			. .																								

Remarks			

Shipping Documents # :



Get In Touch
1-800-601-4511

Online

supportdesk@eldmandate.biz | eldmandate.biz

Time Zone Offset from UTC

File Comment

Drivers License # rs License rs ID iver ID ELD Manufacturer ELD Malfunction Indicators USDOT # Time Zone 24 Starting Time Data Diagnostic Indicators Start/End Odometer Start/End Engine Hours Print/Display Date Truck Tractor VIN Exempt Driver Status Unidentified Driver Records **Current Location**

Vehicle # :	MM/DD/YY :	
Trailer #(s):	Day's Total Miles:	
Name of Carrier(s):	Drivers Signature:	
Main Office Address:	Name of Co-Driver:	

	Μ	1		2 3	3 4	4 {	5 (⁵	78	3 9	91	01	1 1	1 1	2	2 3	3 4	4	5 (6 7	7 8	3 9	9 1	0	11	N	1 TOTAL HOURS
OFF DUTY													
SLEEPER		h	ılı				111															
DRIVING		h																									
ON DUTY															111												

Remarks			

Shipping Documents # :



Get In Touch
1-800-601-4511

Online supportdesk@eldmandate.biz | eldmandate.biz

Time Zone Off-

Drivers License State Drivers ID Co-Driver ID ELD ID ELD Manufacturer ELD Malfunction Indicators USDOT # Time Zone 24 Starting Time Data Diagnostic Indicators Start/End Odometer Start/End Engine Hours Print/Display Date Truck Tractor VIN

Exempt Driver Status

Drivers License

#

Unidentified Driver Records

Current Location

File Comment