



EDO ELD solution ensures FMCSA compliance and delivers superior safety and productivity for any fleet.



EDO ELD

ELD System

Main Features **ELD Compliance and much more**



Automatic HOS

Automatic hours of service calculation and violation alerts. Automatic recording of driving time, miles and locations.

DOT Inspection Mode

Simply show logs on your phone or tablet.

No printer needed.

Multiple HOS Rules

Compliant with multiple HOS rules including

Property/Passenger 60-hour/7-day & 70-hour/8-day.

Electronic DVIR

Vehicle inspection reports are created and

submitted in seconds.





Compliance Monitoring

Monitor your drivers' hours of service logs and DVIRs.

Receive alerts to prevent violations.



Fleet Tracking Track your vehicles in real time and view their location history.



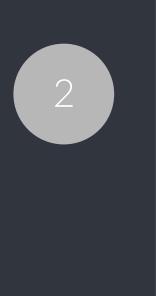
IFTA reporting Automatic IFTA state mileage reporting saves you time and money.



Access Permissions

Manage permissions for fleet managers, compliance

officers, drivers, accountants, brokers and customers





Things You Need To Stay Compliant

Logging Device



Simply plug Electronic Logging Device into a vehicle ECM port and start recording driving hours and miles automatically.



Logbook app connects to Electronic Logging Device via bluetooth and displays recorded driving time to a driver.

www.edoeld.com EDO ELD - Electronic Logging Device

ELD Components

Logbook App



Tablet/Smartphone



EDO ELD & App work great with most tablets and smartphones. Use your own or purchase devices and data plans from us.



Install & Connect ELD



www.edoeld.com EDO ELD - Electronic Logging Device

EDO ELDs are installed within minutes

Locate ECM (diagnostic) port

Locate ECM (diagnostic) port inside of your vehicle. Look for 9-pin or 6-pin circular ports in heavy duty vehicles. Look for OBDII port in light/medium duty vehicles.

Install ELD

Simply plug the provided cable into a vehicle ECM (diagnostic) and attach the other end to the ELD device. The dual fastener is provided for dash mounting.

Log into EDO ELD Logbook App

Log in to EDO ELD Logbook App on your tablet/smartphone with a username and password created during a sign up process or provided by a fleet manager.

Connect ELD

Select a vehicle from a list of available vehicles and your device will attempt to connect to ELD via Bluetooth. Green Bluetooth indicator at the top right corner means you are ready to start using ELD.



•			Dri
⊟ John S	Smith - PT3939	*	Once l
			Once 🗸
l	Jntil Break		🔀 Your l
	5:12 RIVING ~		Once status select
Hours Available			
DRIVE Today	08:12		
SHIFT Today	11:03		
DRIVE Tomorrow	11:00		
CYCLE 70-8	67:12		bi
() Availble	Recap		

www.edoeld.com EDO ELD - Electronic Logging Device

ving with ELD

LD connected, your driving time will be captured automatically.

our vehicle is moving at 5 mph or more, your duty status is switched to Driving.

gs and others features are not available while in Driving mode due to safety reasons.

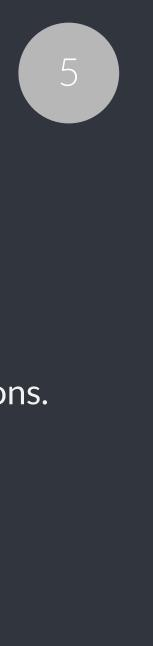
our vehicle is stopped, you may change your duty status by tapping on the circle. The app will remind you to make a selection in 5 minutes. If no on is made, your duty status will be switched to On Duty.



vailable driving hours, required eaks, on-duty limits and required off-duty time are calculated automatically



Visual notifications and sound warnings help you to avoid hours of service violations and stay compliant



•	—	×
Un OS	nith - PT3 ntil Break 5:12 RIVING	Off Duty Sleeper Driving On Duty Personal
Hours Available		Yard Mo
DRIVE Today	08:	
SHIFT Today	11:	San Fra
DRIVE Tomorrow	11:	Notes
CYCLE 70-8	67:	
🕥 Availble		

×	Change Status	
Off Duty		0
Sleeper		
Driving		
On Duty		۲
Personal U	se	0
Yard Moves	6	
San Franc	isco, CA	
	UPDATE	

Duty Status


Set duty status with just two-clicks. Status is updated automatically when driving starts or stops, Easy-to-use interface allows drivers to spend less time doing paperwork and more time driving. EDO ELD simplifies training and prevents log errors.



Current duty status is always displayed on Status page inside of status circle along with available or reset hours.


www.edoeld.com EDO ELD - Electronic Logging Device

Current Status



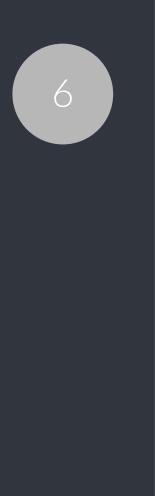
Change Status

Tap the status circle, select your current status, add a note if necessary (i.e. pre-trip inspection) and press "Update" button.



Personal/Yard

Personal Use Off-duty and Yard Move On-Duty statuses must be configured and allowed by a fleet manager.



Today's Log

Tap on TODAY's log to view & manage your current log.



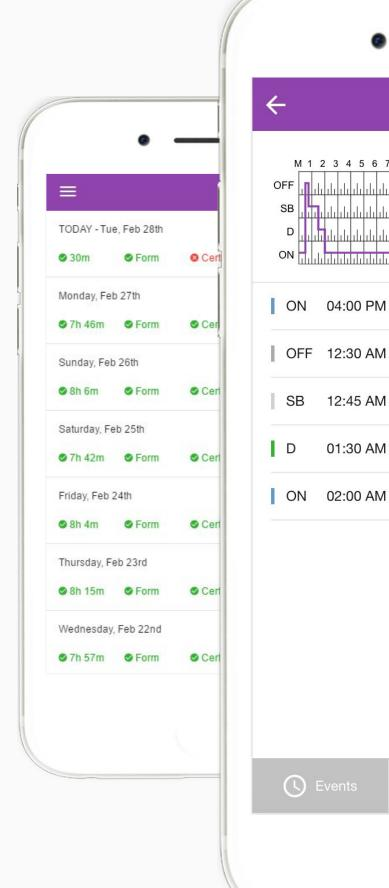
Logs History

View past logs & violations if any. Tap on a log you would like to view or edit.



Similar to paper logs, view your hours or service on the graph grid.









Sun, Feb 26th +	
7 8 9 10 11 N 1 2 3 4 5 6 7 8 9 10 11 M 1 </th <th>∍b 25th</th>	∍b 25th
IPST 30m	ignaturo
I PST 15m	ignature
IPST 45m	
PST 30m	ignature
I PST 18h 26m	lata entri ⊦-hour pe rect.
	READY
	REE
Form Certify	

nature here a entries and my record our period are true and



Statuses/Events

Tap on a specific status in the events section to view location and notes.



Edit/Insert Status

Press on "Pencil" to edit or "+" to insert a past duty status.

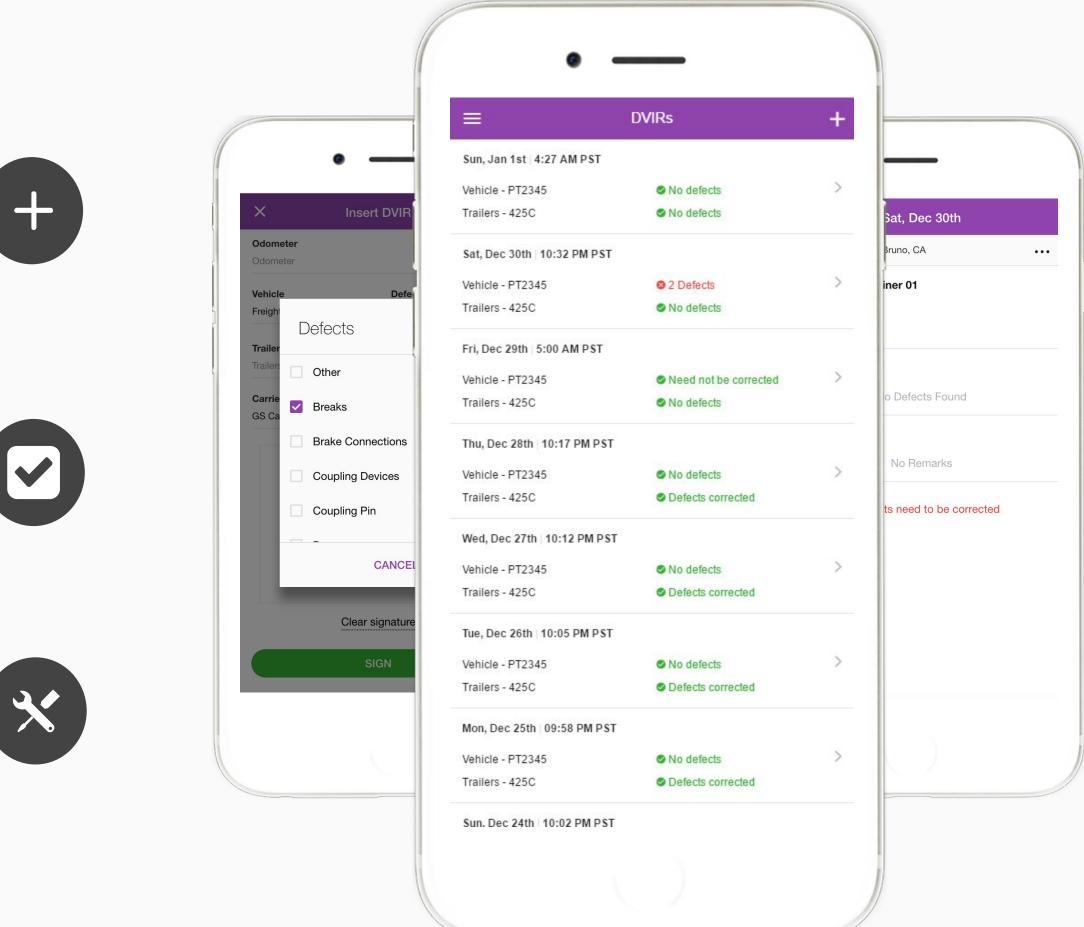


Certify Log

Tap "Certify" and sign your log when your shift ends.







Add DVIR

Tap "+" to add pre-trip or post-trip inspection report

Defects

Select defects (if any) from the list and sign DVIR

Correct Defects

Notify mechanic if defects need to be corrected



www.edoeld.com EDO ELD - Electronic Logging Device

DVIRS Paper-free DVIRs save time for drivers



Review last DVIR

Tap on DVIR to review and to confirm the issues have been resolved



DVIRs History

Review past DVIRs to prevents compliance errors



Edit DVIR

Tap "..." button to edit DVIR and to fix any errors



Easy to Use & to Navigate **Driver-friendly ELD Logbook interface**

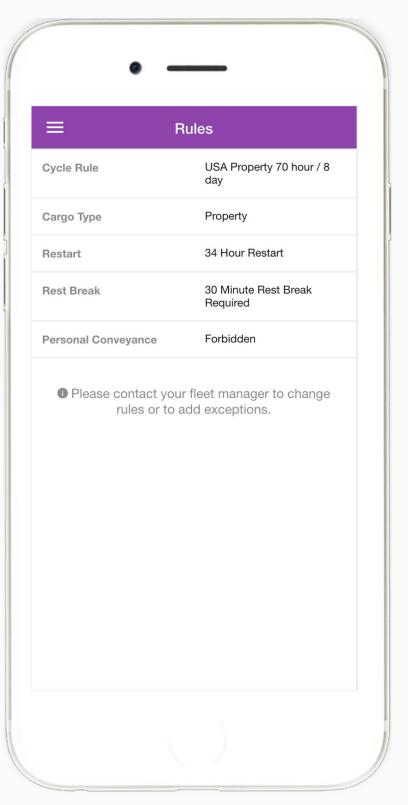
	•		
Men	u	*	
	Status		
Ľ	Logs		
FK.	DVIR		
\bigcirc	DOT Inspection		
:=	Rules		
	Vehicle		
ſ	Co-driver		
L	Account		
\rightarrow	Logout		

Easy-to-Navigate & Simple Menu


Inspect logs Select "Star Email logs fo 7 consecutiv Send logs vi and the prev by

•	
DOT Inspection	
for the 24-hour period and the previous 7 consecutive days	5
rt Inspection" and give your device to an authorized safety official	2
START INSPECTION	
or the 24-hour period and the previous we days if requested by an authorized safety official	
EMAIL LOGS	
ia Web services for the 24-hour period vious 7 consecutive days if requested an authorized safety official	
SEND LOGS	

Tap "Start Inspection" for DOT Mode



View HOS Rules and Exceptions



Compliance Dashboard

Make sure your drivers stay compliant and productive

A

Current Status

View currents statuses and locations of your drivers. Click on a driver to see details.

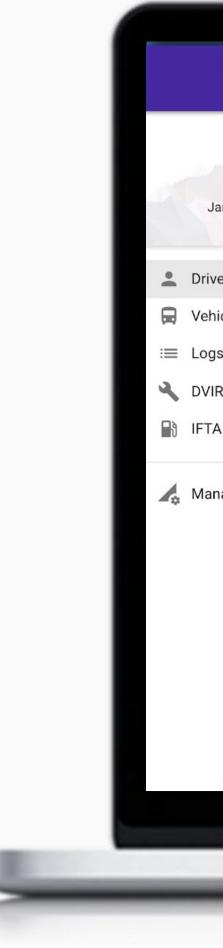
Ð

Real-Time Hours

View real-time hours to avoid violations and regulatory fines

Violations

Monitor violations in real time and mitigate compliance risks



			ø						
ELD									0
Jane Williams 🗸	Drivers								Refresh C
	NAME	status All	LOCATION	VEHICLE	BREAK	DRIVE	SHIFT	CYCLE	LAST ACTIVITY =
Drivers Vehicles	Mark Romery	Driving	15 mi NE of Foley, AL 08:24 PM PST	Truck 16 PT809	06:34	09:34	12:17	68:34	08:24 PM PST
Logs DVIRs	Vincent Jay	Driving	14.0 mi NE of Harrisburg, PA Jan 24	Truck 1 PT3026	05:12	08:12	11:03	67:12	Jan 24
IFTA	Sam Roy	On Duty	Minnetonka, MN Jan 23	Truck 83 PT5049	08:00	11:00	14:00	-27:36	Jan 24
Manage ~	Diego Alvarez	Driving	16.9 mi NW of East Pensacola, FL Jan 24	Truck 59 PT680	02:55	05:55	08:43	64:55	Jan 25
	Bogdan Titov	Driving	40 mi NE of West Gulfport, MS Jan 22	Truck 97 PT12	00:53	03:53	06:30	62:53	Jan 22
	John Smith	Off Duty	17.1 mi W of Andover, MN Jan 23	Truck 36 PT5027	-00:18	03:12	06:00	62:00	Jan 23
			<u>h</u>						





/incent Jay							
555-345-2345	∑ john@hos247.com	USA Property 70	hour / 8 day 🛛 🖁 Las	t Update: JAN 21 4:00 PM	/ EST		
lours of Servi	ce						
STATUS	DATE	VEHICLE	LOCATION	BREAK	DRIVE	SHIFT	CYC
DRIVING	JAN 11 4:00 PM EST	Truck 29 - PT2929	14.0 mi NE of Harrisburg, PA	05:12	08:12	11:03	67:
> Recap							
> Map							
lecent Log	DATE	HOURS	DROVE	DIST	ANCE		
Recent Log	DATE	HOURS 2 hours	DROVE	DIST 378 mi	ANCE	VIOLATION	S & ERRORS
Recent Log		2 hours	7 8 9 10 11 1 1 1 1 1 1 1 1 1 1 1 1 1 1 1 1 1		ANCE	M 11.1 10.00 11.1 0.00	S & ERRORS
Recent Log	OFF II SB	2 hours	7 8 9 10 11 1 1 1 1 1 1 1 1 1 1 1 1 1 1 1 1 1	378 mi 1 2 3 4 5 1 1 1 1 1 1 1 1 1 1 1 1 1 1 1 1 1 1 1		M 111 10.00 111 0.00 111 2.03	S & ERRORS
Recent Log	OFF II SB	2 hours	7 8 9 10 11 9 1 1 1 1 1 1 1 1 1 1 1 1 1 1 1 1 1	378 mi		M 10.00 0.00 2.03 10.50	S & ERRORS
Recent Log		2 hours	7 8 9 10 11 9 1 1 1 1 1 1 1 1 1 1 1 1 1 1 1 1 1 1 1	378 mi		M 10.00 0.00 2.03 10.50	
Recent Log		2 hours	7 8 9 10 11 9 1 1 1 1 1 1 1 1 1 1 1 1 1 1 1 1 1 1 1	378 mi 1 2 3 4 5 1 4 1 4 4 4 4 4 4 4 4 4 4 4 4 4 4 4 4 4		M 10.00 0.00 2.03 10.50	
Recent Log		2 hours	7 8 9 10 11 9 1 1 1 1 1 1 1 1 1 1 1 1 1 1 1 1 1 1 1	378 mi 1 2 3 4 5 1		M 10.00 0.00 2.03 10.50	
Recent Log		2 hours	7 8 9 10 11 9 1 1 1 1 1 1 1 1 1 1 1 1 1 1 1 1 1 1 1	378 mi 1 2 3 4 5 1 4 1 4 4 4 4 4 4 4 4 4 4 4 4 4 4 4 4 4		M 10.00 0.00 2.03 10.50	
11 Jan 2017 Last 14 Days D/ 10 Jan 2017 11 Jan 2017 12 Jan 2017 10 Jan 2017 10 Jan 2017		2 hours	7 8 9 10 11 9 1 1 1 1 1 1 1 1 1 1 1 1 1 1 1 1 1 1 1	378 mi 1 2 3 4 5 1 4 1 4 4 4 4 4 1 4 4 4 4 4 4 1 4 4 4 4 4 4 1 4 4 4 4 4 1 4 4 4 4 4 1 4 4 4 4 1 4 4 4 4 1 4 4 4 1 4 4 4 1 4 4 4 1 4 4 4 4 4 4 4 4 4 4 4 4 4 4 4 4 4 4 4		M 10.00 0.00 2.03 10.50	
Recent Log		2 hours	7 8 9 10 11 9 1 1 1 1 1 1 1 1 1 1 1 1 1 1 1 1 1 1 1	378 mi 1 2 3 4 5 1 4 1 4 4 4 4 4 4 4 4 4 4 4 4 4 4 4 4 4		M 10.00 0.00 2.03 10.50	

Driver Details

Everything about the driver in one place



Refresh C

More 🖻

Hours of Service

View current status and real-time hours. Available and reset hours are calculated automatically.



Driver Logs

View current log graph grid and last 14 logs. Click on a log to see log details. Click "More" to view historical logs.



Violations & Errors

Monitor violations and errors in real time. View past violations and mitigate compliance risks.



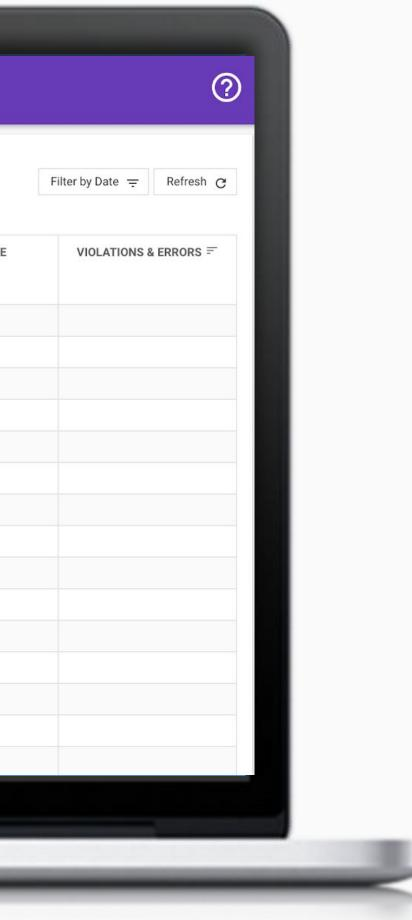
Details

View driver contact information, current or last known vehicle and location.



Logs Make sure your drivers stay compliant and productive

		0		
ELD 🤇				
Jane Williams 🗸	Logs			
	DATE =	DRIVER	HOURS DROVE	MILES DROVE
Let Drivers	Jan 24	Mark Romery	11	293
🚍 Vehicles	Jan 24	Vincent Jay	10	374
i≡ Logs	Jan 24	Sam Roy	11	356
VIRs	Jan 24	Diego Alvarez	10	341
	Jan 24	Bogdan Titov	11	328
	Jan 24	John Smith	11	281
	Jan 23	Mark Romery	11	299
🗛 Manage 🗸 🗸	Jan 23	Vincent Jay	11	410
	Jan 23	Sam Roy	11	335
	Jan 23	Diego Alvarez	10	357
	Jan 23	Bogdan Titov	11	372
	Jan 23	John Smith	11	434
	Jan 22	Mark Romery	10	308
	Jan 22	Vincent Jay	11	359
	Jan 22	Sam Roy	11	374





View logs

View all current and past logs up to six months



Filter

Filter by date or driver



Violations

Monitor violations in real time



Tue Jan 24, 2017	01/24/2017
Level Service	

Log Form

General							
Driver		John Smith		Co-Driver			
Driver ID		35742		Co-Driver ID			
Driver Licence		DO00034685038246	5741	ELD S/N		JDI5774	4564
Driver Licence State		CA		ELD Malfund	ction Indicators	No	
Exempt Driver Status		No		Data Diagno	ostic Indicators	No	
Unidentified Driving Records	5	No					
Vehicles & Trailers							
VEHICLE	VIN		START END O	DOMETER	DISTANCE		START END
PT9393	ADR34	543F36DA6	39564 - 39844		420 mi		758.2 - 765.7
TRAILERS	SHIPP	ING DOCS	CARRIER		MAIN OFFICE		HOME TERM
2320	12345	6	USA Trucking		10921 Excelsior Blvc 55343	d, Hopkins MN,	10921 Excel: 55343

Log

		M 1 2 3 4 5 6 OFF 1 1 1 1 1 1 1 1 1 1 1 1 1 1 1 1 1 1 1		4 5 6 7 8 9 10 11 M 1 1 1 1 1 1 1 1 1 1 1 1 1 1 1 1 1 1 1	
TIME (PST)	EVENT/ STATUS	LOCATION	ODOMETER	ENGINE HOURS	ORIGIN
:00	SB	49 mi NNE Fallov, NV	39564	758.2	Driver
0:00	Login	49 mi NNE Fallov, NV	39564	758.2	Driver
0:00	ODND	49 mi NNE Fallov, NV	39564	758.2	Driver
0:50	ODND	49 mi NNE Fallov, NV	39564	758.2	Auto
2:00	Driving	2 mi E Fernley, NV	39624	759.3	Auto
3:00	Intl Location	3.5 mi SW Davis, CA	39684	760.3	Auto

17	Ē	<		>	
	U			×	
					-
ELLOU					
ENGII 7	NE HO	URS			
/ /INAL					
	lvd, Ho	pkin	s MN	١,	
					_
					E
	NOT	ES			
	NOT	ES			
	NOT	ES			
	NOT	ES			
	NOT	ES			
	NOT	ES			

Log Details

Log form and events



Log Form

Form and manner errors are displayed automatically.



Vehicles & Trailers

View vehicle & trailer information. Check shipping documents numbers.



Log Events

Check log events. Click on event to suggest an edit. Click "+" to suggest to add an event.



Log Date

Click on a calendar in the top right corner to change a date or click "<->" to switch between logs,

