z intime eld

User Manual drivers manual

www.intimeeld.com

Attention

For legal and safety purposes, please refrain from calling your office, customer support line, of safety personnel while driving.



Installation ELD Device

Step 1.

Make sure that your vehicle's engine must be OFF. If the engine is ON,please turn it off and turn the key the "Off" position before connecting to the ELD device.

Step 2.

Locate the diagnostic port inside your vehicle's cabin. The diagnostic port is typically located in one of the following places: 1 under the left side of the dashboard, 2 under the steering wheel, 3 near the driver's seat, 4 under the driver's seat.



Installation ELD Device

Step 3.

To connect the ELD plug it into the diagnostic port of the vehicle. Unscrew the lock surface until it locks. Make sure the ELD is connected.

Step 5.

Then, get the tablet provided by fleet and turn it on. Tablet should automatically start application.

Step 4.

Once plugged in the device will start syncing with the engine control module (ECM) and New ELD World application on the tablet.



Downloading Application



For Android Devices

Type "**InTime Eld**" into the search bar of Google Play Store. Tap on "Install" button to download the app into your device.



For IOS Devices

Type "**InTime Eld**" into the search bar of App Store. Tap on "Get" button. Tap on "Install" button to download the app into your device.

Permission for resources

:41 Mon Jun 3			atil 🗢 10
		Permission denied	
	Wo	need access to 👇	
	we	need access to	
	*	Bluetooth for connecting to ELD devices and better performance	
	•	Location for connecting to ELD devices and better performance	
	This app d	only works when it has access to your Bluetooth and Location	
		Open app settings	
		Continue	

First of all app need to get access to bluetooth and location for exchanging data between driver's mobile device and ELD device.

Signing In

9:41 Mon Jun 3	In Time ELD	.atil ବ 100% ■
	USERNAME Enter username PASSWORD Enter password	
	Login Forgot password?	

Driver can enter the app by using username and pasword which created for exactly for this driver.

Connect ELD

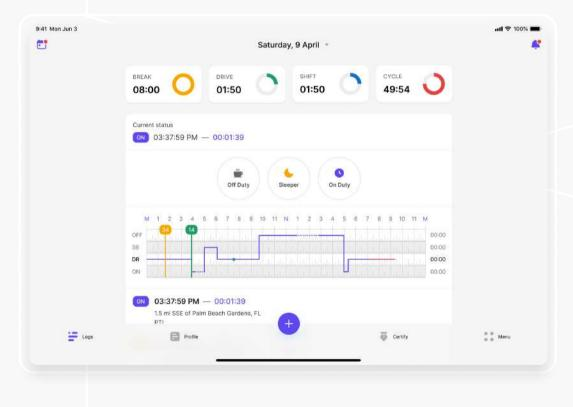
9:41 Mon Jun 3 ←	Connect ELD device	.al 🗢 100% 🗰
	ELD MAC ADDRESS	
	Enter ELD MAC address	
	Connect	

By touching on the screen of mobile device application can get IP Adress of the ELD. By pressing 'Connect' button ELD device starts working with our application.

Your cellular device will automotically scan ELD.

9:41 Mon Jun 3		
←	Connect ELD device	
	ELD MAC ADDRESS	
	C3ACF23F0462	
	Connect	

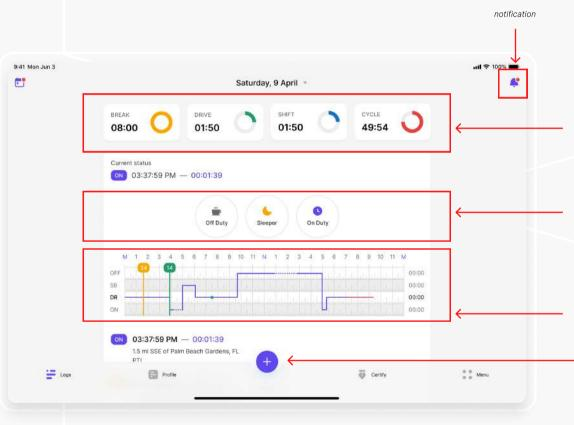
Home screen



The view of home screen of the application.

Driver must swap screen by time to reload new data and refreshing the screen.

Duty statuses



In this section driver can see time indicators value which belongs to his/her duty status.

From the statuses in the main window, driver can select a status depending on your situation

Driver's graph will be shown here.

To change duty status driver have to click this **+ icon button**.

Notification

9:41 Mon Jun 3		utl 🗢 100% 💼
←	Notifications	0
	You have forgot to connect to ELD devices	
	You have to connect your device to to ELD devices in order to use this app.	
	Connect	
	You have 3 uncertified events	
	Unfortunately, you have 3 unsertified event and days.	
	Certify	
	You have 8 unidentified records	
	Unfortunately, you have 8 unidentified driwing records.	
	See all	
	28 APR, 2022	
	Unread 12:45 AM	
	You have 2 hours left from Shift	
	You have 2 hours left from Shift. Stay focuse while managing your time.	
	Unread 12:45 AM	

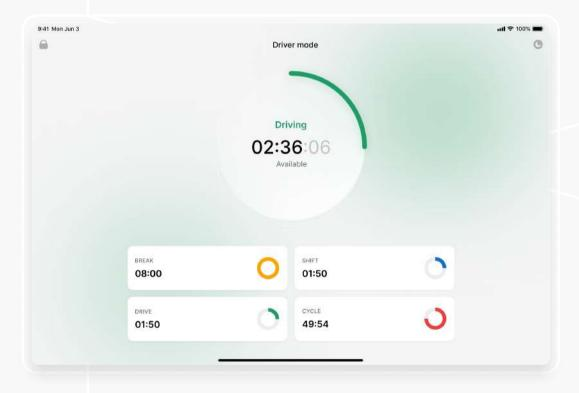
Driver's **errors**, **violations** and messages related to him/her work statuses can be seen in the notifications section.

Changing status

9:41 Mon Jun 3	Change status	al 🗢 100% 페
	Off Duty Sleeper On Duty	
	LOCATION	
	SSE of Palm Beach Gardens, FL	*
	NOTE	
	Enter note	٢
	Cancel Save	

To change current status to another one driver must pick one status and fill information fields(location,note) then save.

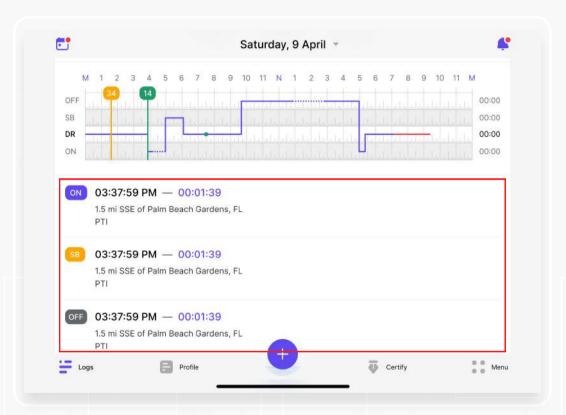
Driver on the road



Once you have connected your mobile device to InTimeELD, your driving time automatically recorded. When your vehicle begins moving, your duty status will automatically be set to **Driving**. At 5 mph (or more) the vehicle is considered **Drive**.

When driver stops moving, Drive screen waits for 3 minuts, if the speed does not exceed at 5mph (or more) the Drive status will be exited.

Editing status

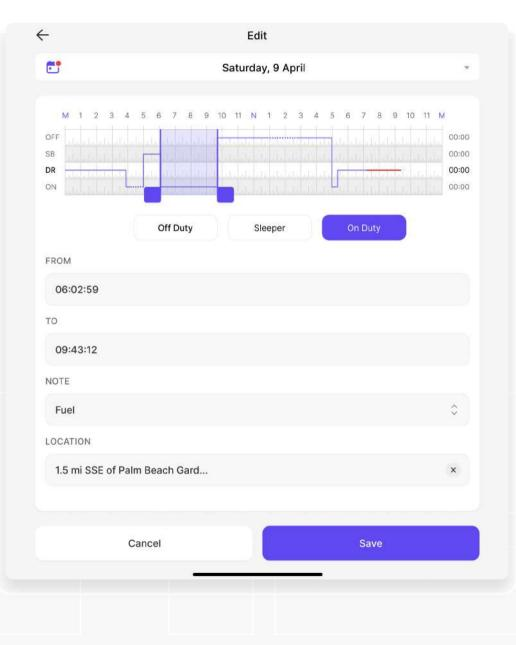


Go to the main «Logs» screen. Click on any log from the logs table.



Editing status

~	9 Apr 2022	The page which this log's info placed will
STATUS	On Duty	be opened.
TIME	9 Apr 2022, 06:02 AM	Then click "" Edit " button.
DURATION	03:40:13	
NOTES	No	
LOCATION	1.5 mi SSE of Palm Beach Gard	
	Edit	
new.		



Editing status

You will be able to change the **timeline** of the chosen status: tap on the timeline and move it right to prolong, or left to shorten it.

Also, you can edit the status timeline by using the fields "**From**" and "**To**"

To edit the type of the **status**, tap on the needed status from the list of the offered statuses.

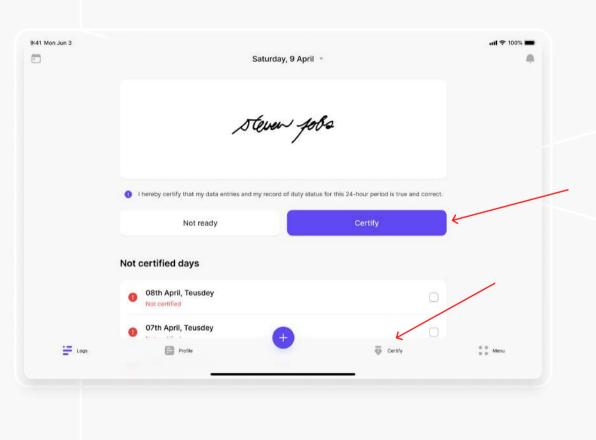
Press "Save" to save changes.

Shipping document

In navigation bar **Profile** section which driver can fill **"Shipping document"** information fields.

41 Mon Jun 3			ul 🗢 100% 🛲
3	Saturday, 9 April -		
		÷	
	210 *		
	TRAILERS	÷	
	W-1470011 ×		
	SHIPPING DOCS		
	W-1470011 ×		
	CO-DRIVER	+	
	Namoz Ochilov ×		
	/ NOTES		
	PTI Notes		
	o₁., TOTAL DISTANCE	+	
	DRIVER		
	Shakhzod Nasriddinov		
	VIN		
	4V4NC9EH8FN922967		
	FROM		
	1.5 mi SSE of Palm Beach Gardens, FL		
	то		
	6.92 mi SW of Willow Grove, PA		
	CARRIER		
	Carrier Inc		
	MAIN OFFICE		
	Main Office Address		
	HOME TERMINAL		
	Home Terminal Address		
in Logs	E Profe	Genity	a a Mero

Certification



In navigation bar **Certify** section which driver create own **signature** and sign his/ her duty days. Also unsigned days will be appeared here.

Menu

I Mon Jun 3			.111 ♀ 100% ■
		od Nasriddinov ^{D:} shakh_J4	
Inspection			8
🔑 DVIR			>
Go-Driver			×
Permissions			>
Info/Rules			>
Chat			
Switch to Dark mod	9		
E Logs	Profile	+	Menu

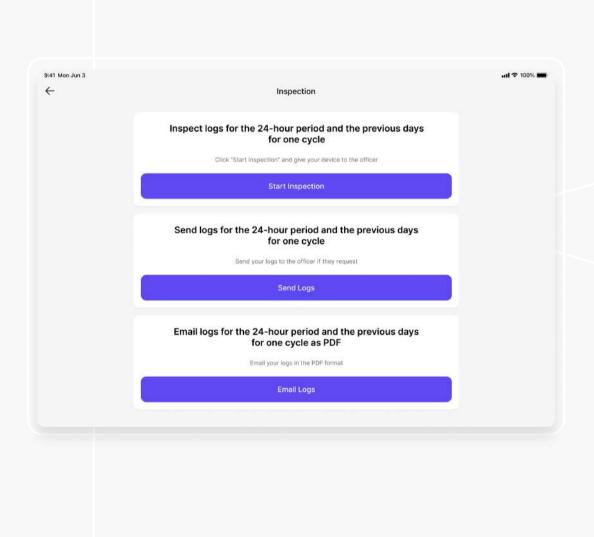
There is Menu section in navigation bar. It shows general information and events. Such as "Inspection", "DVIR", "Co-driver", "Chat" etc. General information about each ones is given in the next page.

Driver's account

Change profile picture NAME Shakhzod SURNAME Nasriddinov	
ID shakh_14	
PHONE NO 1908 357 0754	
LICENSE Driverlicense	
MAIN OFFICE 1.5 mi SSE of Palm Beach Gardens, FL	
HOME TERMINAL 6.92 mi SW of Willow Grove, PA	
TIME ZONE TimeZone	

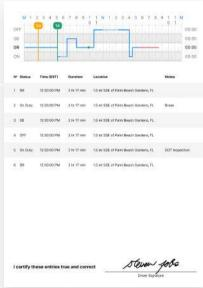
By clicking avatar in the menu page driver can open his/her own information.

Inspection



For representing required reports driver can go with **"Inspection"** section and generate it. Generated daily report view is below.

Driver ID shakh_14 Co-driver	Driver Lisence Driverlisence
00040	Driverlisence
Co-driver	
	Co-driver ID
Namoz Ochilov	ochilov_n
24 Period	Log Date
00:00:00	April 9th, 2022
VIN	Trailers
4V4NC9EH8FN922967	W-1470011
Odometer	Engine hours
-	04:34:07
Unidentified Driving	Shipping Docs
No	GAB1485
Carrier	Main Office
ELD-ELD	1.5 mi SSE of Palm Beach Gardens, FL
From Address	To Address
Chicago, IL / Bufato, NY	Butalo, NY / Chicago, IL
	Starting Time 00.0200 Vin 4V4hC08H8FH922807 Odometer - Unidentified Driving Records No Carrier ELD-ELD From Address Oficiago, 8,



Inspection

9:41 Mon Jun 3		Email Logs	utl 🗢 100% 🔳
	RECIPIENT EMAIL		
	username@mail.com		*
	Send logs via email		
		Send	

In next opened window, type your comment and click on the send button for transfering it.

DVIRs

			adding new DVIR		
	St41 Mon Jun 3	DVIRs	••••••••••••••••••••••••••••		
issue created time 🗕		21 Apr 2022, 03:40 AM Vehicle - 210 • 1 issue Trailer	2		age will b
issue isn't fixed yet 🗕 —		21 Apr 2022, 03:40 AM Vehicle - 210	2		ent DVIR rrent stat
issue fixed 🗕	>	21 Apr 2022, 03:40 AM Vehible - 210 • No Issue Trater	•		
				9(41 Mon Jun 3	
				~	
					TIME 21 Apr 2022, 03:40 AM
					LOCATION
					6.92 mi SW of Willow Grov
		The page for creating a n	ew DVIR.		
					VEHICLE
					210
					TRAILER
					SIGNATURE
					SIGNATORE.
					Cancel
z intin	neec				-

e shown like this. There Rs and it's issues type and tus(fixed or not).

		New DVIR				
	TIME	TIME				
	21 Apr 2022, 03:40 AM	21 Apr 2022, 03:40 AM				
	LOCATION	LOCATION				
	6.92 mi SW of Willow Grove	6.92 mi SW of Willow Grove, PA				
	VEHICLE		DEFECTS			
	210	0	Defect	0		
	TRAILER		DEFECTS			
	Trailer	¢	Defect	0		
	SIGNATURE					
		Atom	w jobs			
		10.000	1			
			Č.			
	Cancel			Save	20	
	<u> </u>			ř.		

Co-Driver

ul @ 100%

				adding new DVIR
	9k41 Man Jun 3 ←	Co-Driver		•••I ♥ 100% .
		CO-DRIVER		
Co-driver name	\longrightarrow	John Doe	0	
		Switch to Co-Driver		
		By switching, you will become co-driver and your co-driver will stay driver		
switching with Co-Driver	\longrightarrow	Switch		

In **Co-Driver** page driver can see his/her Co-Driver and switch with him.

9:41 Mon Jun 3

Select a co-driver

By clicking Co-Driver's name can search and change his/her Co-Driver to another one. None

Shakhzod Nasridinov

John Doe

Kodirov Sherzod

Djurabek Ibrokhimov

Ali Waseem

Bayramali Sayfilioev

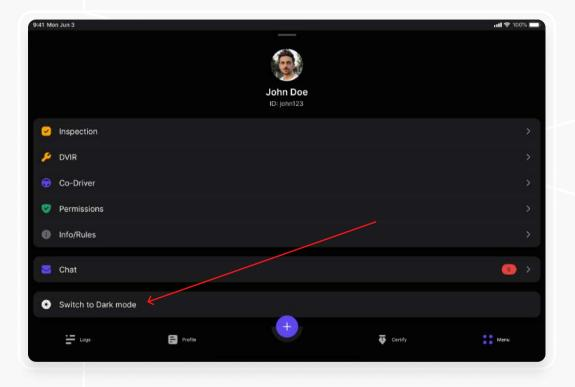
Khamza Turdiev

Aliev Zafer Achilovich

Cancel

Save

Light/Dark modes



By clicking this section interface mode can change from Light mode to the Dark mode and vice versa.

z intime eld

www.intimeeld.com