ARE YOU ROAD READY?

THE PRIME8 ELD ROADSIDE INSPECTION GUIDE WILL HELP YOU ON YOUR WAY.

PRIMESELD BY GORILLA SAFETY FLEET MANAGEMENT



Online support@gorillasafety.com www.gorillasafety.com

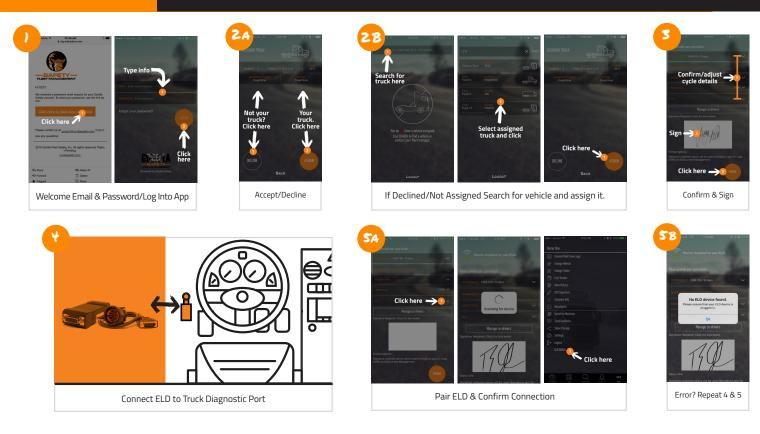


Sales Phone Number Toll Free: 844-636-1360

PRIME8 ELD ROADSIDE INSPECTION GUIDE



HOW TO SET UP YOUR ELD



DASHBOARD & DAILY LOGS

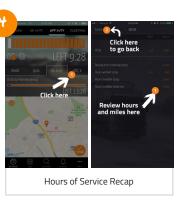




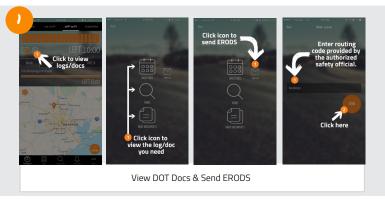
Choose Duty Status & Add Remarks (Selecting Yard Moves and Personal Use, if Applicable)





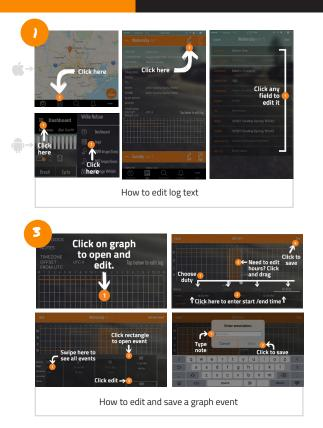


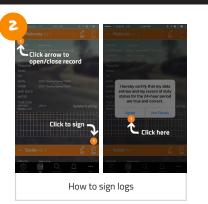
HOW TO TRANSFER ERODS





USING DAILY LOGS







Accept unidentified logs/fleet manager edits

How to report malfunctions and recordkeeping procedures

- Note the malfunction of the ELD and provide written notice of the malfunction to the motor carrier within 24 hours
- Reconstruct the record of duty status for the current 24-hour period and the previous 7 consecutive days, and record the records of duty status on graph-grid paper logs
- Continue to manually prepare a record of duty status until the ELD is serviced and brought back into compliance
- Compliance Malfunction Codes:
 PWCM Power
 FSCM Engine Synchronization
 - ESCM Engine Synchronization
 - TCM Timing
 - PCM Positioning
 - DRCM Data Recording
 - DTCM Data Transfer
 - 0 Other.

Vehicle # :	MM/DD/YY :	
Trailer #(s):	Day's Total Miles:	
Name of Carrier(s):	Drivers Signature:	
Main Office Address:	Name of Co-Driver:	

	М		1	2	3	4	1	5	6	7	8	91	0 1	1 1	N ·		2 3	3 4	4 (56	37	7 E	3 9	91	0	11	М	TOTAL HOURS
OFF DUTY		Ь				. .											. Li				. .	ılı						
SLEEPER		h				цL	ılı									ılı	ılı	ılı		ılı		ılı						
DRIVING		h				ılı	ılı									ılı	ılı	ılı	ılı	ılı	ılı	ılı		ılı				
ON DUTY		h				ц																ılı						

Remarks

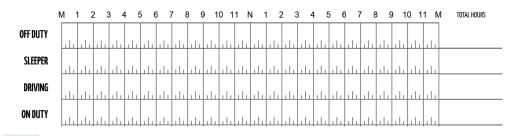
Shipping Documents # :



844-636-1360

	Drivers License #		
_	Drivers License State		
_	Drivers ID		
_	Co-Driver ID		
_	ELD ID		
_	ELD Manufacturer		
	ELD Malfunction Indicators		
	USDOT #		
	Time Zone		
	24 Starting Time		
	Data Diagnostic Indicators		
	Start/End Odometer		
	Start/End Engine Hours		
	Print/Display Date		
	Truck Tractor VIN		
	Exempt Driver Status		
_	Unidentified Driver Records		
	Current Location		
	File Comment		
	Time Zone Offset from UTC		

Vehicle # :	MM/DD/YY :	
Trailer #(s):	Day's Total Miles:	
Name of Carrier(s):	Drivers Signature:	
Main Office Address:	Name of Co-Driver:	



Remarks

Shipping Documents #:





Drivers License #	
Drivers License State	
Drivers ID	
Co-Driver ID	
ELD ID	
ELD Manufacturer	
ELD Malfunction Indicators	
USDOT #	
Time Zone	
24 Starting Time	
Data Diagnostic Indicators	
Start/End Odometer	
Start/End Engine Hours	
Print/Display Date	
Truck Tractor VIN	
Exempt Driver Status	
Unidentified Driver Records	
Current Location	
File Comment	
Time Zone Offset from UTC	

Vehicle # :	MM/DD/YY :	
Trailer #(s):	Day's Total Miles:	
Name of Carrier(s):	Drivers Signature:	
Main Office Address:	Name of Co-Driver:	

	М		1	2	З	; 4	1	5	6	7	8	91	0 1	1 1	N '		2 3	3 4	4 (56	67	' 8	3 9	€ 1	0 1	11	М	TOTAL HOURS
OFF DUTY		. .			1.	ılı															. .	ılı						
SLEEPER		ılı			1.	. .												ılı				ılı						
DRIVING		ılı			1.	ılı										ılı	ılı	ılı			ılı	ılı						
ON DUTY		ılı			1.	ılı										ılı		ılı			ılı	ılı						

Remarks


Shipping Documents # :



844-636-1360

	Drivers License #	
_	Drivers License State	
_	Drivers ID	
_	Co-Driver ID	
_	ELD ID	
_	ELD Manufacturer	
	ELD Malfunction Indicators	
	USDOT #	
	Time Zone	
	24 Starting Time	
	Data Diagnostic Indicators	
	Start/End Odometer	
	Start/End Engine Hours	
	Print/Display Date	
	Truck Tractor VIN	
	Exempt Driver Status	
_	Unidentified Driver Records	
	Current Location	
	File Comment	
	Time Zone Offset from UTC	

Vehicle # :	MM/DD/YY :	
Trailer #(s):	Day's Total Miles:	
Name of Carrier(s):	Drivers Signature:	
Main Office Address:	Name of Co-Driver:	



Remarks

Shipping Documents #:





Drivers License #	
Drivers License State	
Drivers ID	
Co-Driver ID	
ELD ID	
ELD Manufacturer	
ELD Malfunction Indicators	
USDOT #	
Time Zone	
24 Starting Time	
Data Diagnostic Indicators	
Start/End Odometer	
Start/End Engine Hours	
Print/Display Date	
Truck Tractor VIN	
Exempt Driver Status	
Unidentified Driver Records	
Current Location	
File Comment	
Time Zone Offset from UTC	

Vehicle # :	MM/DD/YY :	
Trailer #(s):	Day's Total Miles:	
Name of Carrier(s):	Drivers Signature:	
Main Office Address:	Name of Co-Driver:	

	М		1	2	З	; 4	1	5	6	7	8	91	0 1	1 1	N Y		2 3	3 4	4 (56	67	' 8	3 9	€ 1	0 1	11	М	TOTAL HOURS
OFF DUTY		. .			1.	ılı															. .							
SLEEPER		ılı			1.	. .												ılı				ılı						
DRIVING		ılı			1.	ılı										ılı	ılı	ılı			ılı	ılı						
ON DUTY		ılı			1.	ılı										ılı		ılı			ılı	ılı						

Remarks


Shipping Documents # :



844-636-1360

	Drivers License #	
_	Drivers License State	
_	Drivers ID	
_	Co-Driver ID	
_	ELD ID	
_	ELD Manufacturer	
	ELD Malfunction Indicators	
	USDOT #	
	Time Zone	
	24 Starting Time	
	Data Diagnostic Indicators	
	Start/End Odometer	
	Start/End Engine Hours	
	Print/Display Date	
	Truck Tractor VIN	
	Exempt Driver Status	
_	Unidentified Driver Records	
	Current Location	
	File Comment	
	Time Zone Offset from UTC	

Vehicle # :	MM/DD/YY :	
Trailer #(s):	Day's Total Miles:	
Name of Carrier(s):	Drivers Signature:	
Main Office Address:	Name of Co-Driver:	



Remarks

Shipping Documents #:





Drivers License #	
Drivers License State	
Drivers ID	
Co-Driver ID	
ELD ID	
ELD Manufacturer	
ELD Malfunction Indicators	
USDOT #	
Time Zone	
24 Starting Time	
Data Diagnostic Indicators	
Start/End Odometer	
Start/End Engine Hours	
Print/Display Date	
Truck Tractor VIN	
Exempt Driver Status	
Unidentified Driver Records	
Current Location	
File Comment	
Time Zone Offset from UTC	

Vehicle # :	MM/DD/YY :	
Trailer #(s):	Day's Total Miles:	
Name of Carrier(s):	Drivers Signature:	
Main Office Address:	Name of Co-Driver:	

	М		1	2	З	; 4	1	5	6	7	8	91	0 1	1 1	N '		2 3	3 4	4 (56	67	' E	3 9	€ 1	0 1	11	М	TOTAL HOURS
OFF DUTY		. .			1.	ılı															. .	ılı						
SLEEPER		ılı			1.	. .												ılı				ılı						
DRIVING		ılı			1.	ılı										ılı	ılı	ılı			ılı	ılı						
ON DUTY		ılı			1.	ılı										ılı		ılı			ılı	ılı						

Remarks


Shipping Documents # :



844-636-1360

	Drivers License #	
_	Drivers License State	
_	Drivers ID	
_	Co-Driver ID	
_	ELD ID	
_	ELD Manufacturer	
	ELD Malfunction Indicators	
	USDOT #	
	Time Zone	
	24 Starting Time	
	Data Diagnostic Indicators	
	Start/End Odometer	
	Start/End Engine Hours	
	Print/Display Date	
	Truck Tractor VIN	
	Exempt Driver Status	
_	Unidentified Driver Records	
	Current Location	
	File Comment	
	Time Zone Offset from UTC	

Vehicle # :	MM/DD/YY :	
Trailer #(s):	Day's Total Miles:	
Name of Carrier(s):	Drivers Signature:	
Main Office Address:	Name of Co-Driver:	



Remarks

Shipping Documents #:





Drivers License #	
Drivers License State	
Drivers ID	
Co-Driver ID	
ELD ID	
ELD Manufacturer	
ELD Malfunction Indicators	
USDOT #	
Time Zone	
24 Starting Time	
Data Diagnostic Indicators	
Start/End Odometer	
Start/End Engine Hours	
Print/Display Date	
Truck Tractor VIN	
Exempt Driver Status	
Unidentified Driver Records	
Current Location	
File Comment	
Time Zone Offset from UTC	