ARE YOU ROAD READY?

THE FLEETLOCATE ELD ROADSIDE INSPECTION GUIDE WILL HELP YOU ON YOUR WAY.





Online

fleet_support@spireon.com

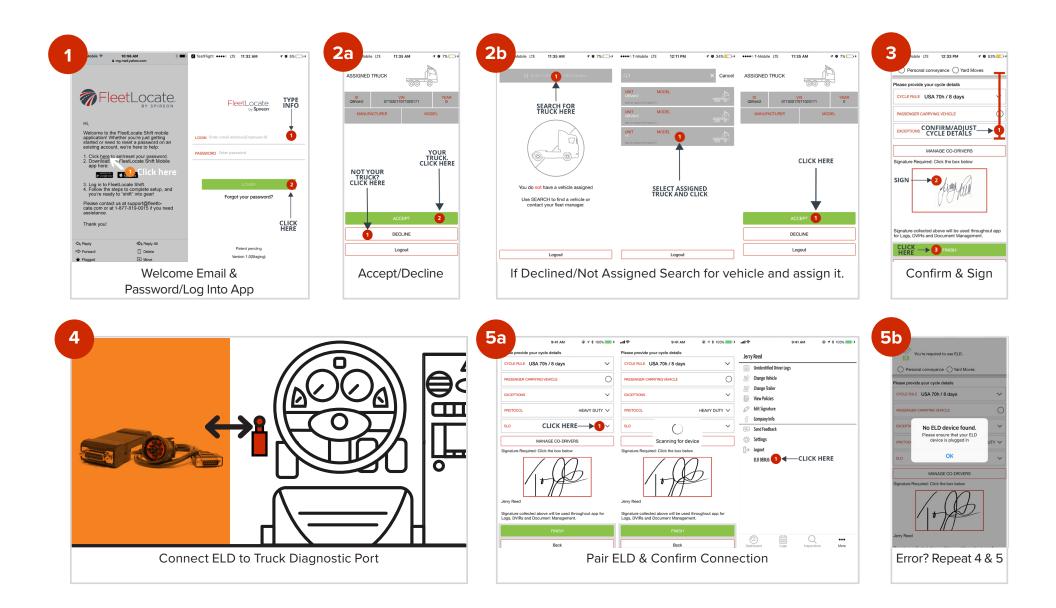
Support

1.877.819.0015, option 2

FLEETLOCATE COMPLIANCE ELD ROADSIDE INSPECTION GUIDE

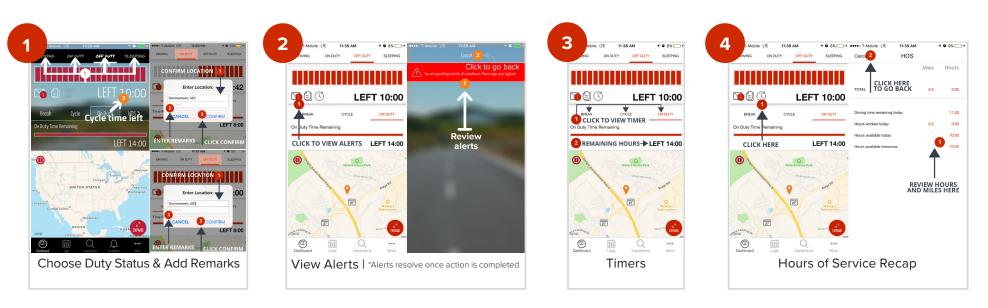


HOW TO SET UP YOUR ELD

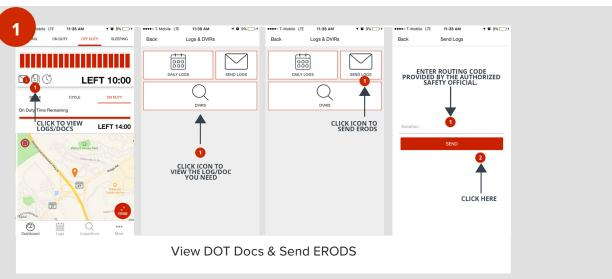


DASHBOARD & DAILY LOGS



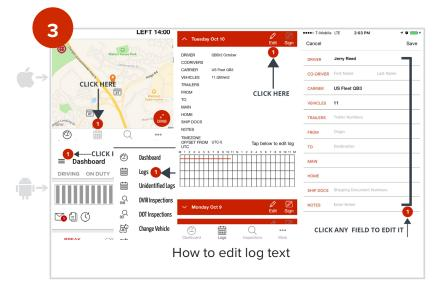


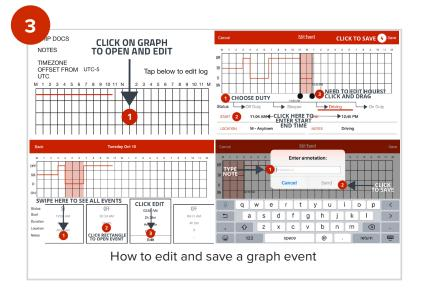


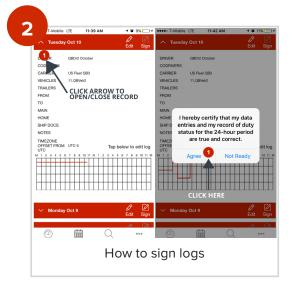




USING DAILY LOGS







Approve

TRAILERS CLICK TO FROM APPROVE

Sunday Oct 15

 $(\underline{})$

888

CARRIER

VEHICLES

MAIN

HOME

NOTES Sinner

SHIP DOCS

Sect Driver

Test Company - Wed Oct 04

321 Street Irvine CALIFORN

321 Street Irvine CALIFORN

M 1 2 3 4 5 6 7 8 9 10 11 N 1 2 3 4 5 6 7 8 9 10 11

2TJ Truck #2 (FL18S),1

EFT 10:00

ONDUCT - CLICK AUTOMATIC ALERT

> LEFT 8:00 то

... Accept unidentified

logs/fleet manager edits

4

Time Remaining Until Brea

BREAK

1

How to report malfunctions and recordkeeping procedures

- Note the malfunction of the ELD 1. and provide written notice of the malfunction to the motor carrier within 24 hours
- 2. Reconstruct the record of duty status for the current 24-hour period and the previous 7 consecutive days, and record the records of duty status on graphgrid paper logs
- 3. Continue to manually prepare a record of duty status until the ELD is serviced and brought back into compliance
- 4. Compliance Malfunction Codes:
 - PWCM Power

√ ¥ \$ 100% ■

OR CLICK

Reject

- ESCM Engine Synchronization
- TCM Timing
- PCM Positioning
- DRCM Data Recording
- DTCM Data Transfer
- O Other.

Vehicle # :	MM/DD/YY :	
Trailer #(s):	Day's Total Miles:	
Name of Carrier(s):	Drivers Signature:	
Main Office Address:	Name of Co-Driver:	

M 1 2 3 4 5 67 8 9 10 11 N 1 2 3 4 5 6 7 8 9 10 11 M TOTAL HOURS **OFF DUTY** i li SLEEPER цĿ DRIVING ılı ON DUTY

Remarks	Start/End Odom- eter	
	Start/End Engine Hours	
	Print/Display Date	
	Truck Tractor VIN	
	Exempt Driver Status	
	Unidentified Driver Records	
Shipping Documents # :	Current Location	





-f-@.......

info@yourbrand.com

Time Zone Offset from UTC

File Comment

Drivers License

Drivers License State Drivers ID

Co-Driver ID

ELD Manufacturer

ELD Malfunction

Indicators

USDOT #

Time Zone

24 Starting Time

Data Diagnostic Indicators

ELD ID

			"
Vehicle # :		MM/DD/YY :	Drivers License State
Trailer #(s):		Day's Total Miles:	Drivers ID
Name of Ca	rier(s):	Drivers Signature:	Co-Driver ID
Main Office	Address:	Name of Co-Driver:	ELD ID
			ELD Manufac- turer
	M 1 2 3 4 5 6 7 8 9 10 11 N	1 2 3 4 5 6 7 8 9 10 11 M TOTAL HOURS	ELD Malfunction Indicators
OFF DUTY			USDOT #
SLEEPER			Time Zone
DRIVING			24 Starting Time
ON DUTY			Data Diagnostic Indicators
Remarks			Start/End Odom- eter
			Start/End Engine Hours
			Print/Display Date
			Truck Tractor VIN
			Exempt Driver Status
			Unidentified Driver Records
Shipping D	ocuments # :		Current Location
			File Comment
Hee	LOCATE. Get In Touch Online 555-555-5555 info@yourbra	and.com	Time Zone Off- set from UTC

Drivers License

Vehicle # :	MM/DD/YY :	
Trailer #(s):	Day's Total Miles:	
Name of Carrier(s):	Drivers Signature:	
Main Office Address:	Name of Co-Driver:	

M 1 2 3 4 5 67 8 9 10 11 N 1 2 3 4 5 6 7 8 9 10 11 M TOTAL HOURS **OFF DUTY** i li SLEEPER цĿ DRIVING ılı ON DUTY

Remarks	Start/End Odom- eter	
	Start/End Engine Hours	
	Print/Display Date	
	Truck Tractor VIN	
	Exempt Driver Status	
	Unidentified Driver Records	
Shipping Documents # :	Current Location	





-f-@.......

info@yourbrand.com

Time Zone Offset from UTC

File Comment

Drivers License

Drivers License State Drivers ID

Co-Driver ID

ELD Manufacturer

ELD Malfunction

Indicators

USDOT #

Time Zone

24 Starting Time

Data Diagnostic Indicators

ELD ID

			"
Vehicle # :		MM/DD/YY :	Drivers License State
Trailer #(s):		Day's Total Miles:	Drivers ID
Name of Ca	rier(s):	Drivers Signature:	Co-Driver ID
Main Office	Address:	Name of Co-Driver:	ELD ID
			ELD Manufac- turer
	M 1 2 3 4 5 6 7 8 9 10 11 N	1 2 3 4 5 6 7 8 9 10 11 M TOTAL HOURS	ELD Malfunction Indicators
OFF DUTY			USDOT #
SLEEPER			Time Zone
DRIVING			24 Starting Time
ON DUTY			Data Diagnostic Indicators
Remarks			Start/End Odom- eter
			Start/End Engine Hours
			Print/Display Date
			Truck Tractor VIN
			Exempt Driver Status
			Unidentified Driver Records
Shipping D	ocuments # :		Current Location
			File Comment
Hee	LOCATE. Get In Touch Online 555-555-5555 info@yourbra	and.com	Time Zone Off- set from UTC

Drivers License

Vehicle # :	MM/DD/YY :	
Trailer #(s):	Day's Total Miles:	
Name of Carrier(s):	Drivers Signature:	
Main Office Address:	Name of Co-Driver:	

M 1 2 3 4 5 67 8 9 10 11 N 1 2 3 4 5 6 7 8 9 10 11 M TOTAL HOURS **OFF DUTY** i li SLEEPER цĿ DRIVING ılı ON DUTY

Remarks	Start/End Odom- eter	
	Start/End Engine Hours	
	Print/Display Date	
	Truck Tractor VIN	
	Exempt Driver Status	
	Unidentified Driver Records	
Shipping Documents # :	Current Location	





-f-@.......

info@yourbrand.com

Time Zone Offset from UTC

File Comment

Drivers License

Drivers License State Drivers ID

Co-Driver ID

ELD Manufacturer

ELD Malfunction

Indicators

USDOT #

Time Zone

24 Starting Time

Data Diagnostic Indicators

ELD ID

			"
Vehicle # :		MM/DD/YY :	Drivers License State
Trailer #(s):		Day's Total Miles:	Drivers ID
Name of Ca	rier(s):	Drivers Signature:	Co-Driver ID
Main Office	Address:	Name of Co-Driver:	ELD ID
			ELD Manufac- turer
	M 1 2 3 4 5 6 7 8 9 10 11 N	1 2 3 4 5 6 7 8 9 10 11 M TOTAL HOURS	ELD Malfunction Indicators
OFF DUTY			USDOT #
SLEEPER			Time Zone
DRIVING			24 Starting Time
ON DUTY			Data Diagnostic Indicators
Remarks			Start/End Odom- eter
			Start/End Engine Hours
			Print/Display Date
			Truck Tractor VIN
			Exempt Driver Status
			Unidentified Driver Records
Shipping D	ocuments # :		Current Location
			File Comment
Hee	LOCATE. Get In Touch Online 555-555-5555 info@yourbra	and.com	Time Zone Off- set from UTC

Drivers License

Vehicle # :	MM/DD/YY :	
Trailer #(s):	Day's Total Miles:	
Name of Carrier(s):	Drivers Signature:	
Main Office Address:	Name of Co-Driver:	

M 1 2 3 4 5 67 8 9 10 11 N 1 2 3 4 5 6 7 8 9 10 11 M TOTAL HOURS **OFF DUTY** i li SLEEPER цĿ DRIVING ılı ON DUTY

Remarks	Start/End Odom- eter	
	Start/End Engine Hours	
	Print/Display Date	
	Truck Tractor VIN	
	Exempt Driver Status	
	Unidentified Driver Records	
Shipping Documents # :	Current Location	





-f-@.......

info@yourbrand.com

Time Zone Offset from UTC

File Comment

Drivers License

Drivers License State Drivers ID

Co-Driver ID

ELD Manufacturer

ELD Malfunction

Indicators

USDOT #

Time Zone

24 Starting Time

Data Diagnostic Indicators

ELD ID

			"
Vehicle # :		MM/DD/YY :	Drivers License State
Trailer #(s):		Day's Total Miles:	Drivers ID
Name of Ca	rier(s):	Drivers Signature:	Co-Driver ID
Main Office	Address:	Name of Co-Driver:	ELD ID
			ELD Manufac- turer
	M 1 2 3 4 5 6 7 8 9 10 11 N	1 2 3 4 5 6 7 8 9 10 11 M TOTAL HOURS	ELD Malfunction Indicators
OFF DUTY			USDOT #
SLEEPER			Time Zone
DRIVING			24 Starting Time
ON DUTY			Data Diagnostic Indicators
Remarks			Start/End Odom- eter
			Start/End Engine Hours
			Print/Display Date
			Truck Tractor VIN
			Exempt Driver Status
			Unidentified Driver Records
Shipping D	ocuments # :		Current Location
			File Comment
Hee	LOCATE. Get In Touch Online 555-555-5555 info@yourbra	and.com	Time Zone Off- set from UTC

Drivers License