

A Complete Solution for Trucking Companies


	NO SOFT =						a g unterstation		
a	Pavel G USA MA	ear/Iday (155a) (164)	W-20.5q-20.447M						
A Continues	evel Stigtt	story . V country- These	7						
			11521		1.12				
Notices			0	22 19 Sep 2219	0		1000		
1. Amainten					1.1.7.1.3				_
C Honoran		orr							
RI Historica		55	110 20 110 111 110 100 100 100 100 100 1			NER		1	
a tuti		DH .				1 B B C			
		cm				La C		r 7	
D Today		Statistics.	21.5	1 1 8 90 10 M 15 17			00:00	06:49	0
P. Dimeri						· · · ·	BREAK YIME	DRIVE TIME	
1 (c)	Gene Wolation	n inform Diff.			_		OFF	DRIVE TIME	
		n inform Dolt			_				1
- 60	R Dents 😜				Alexandre		OFF 00:37	42:19	н 4
intiae		a togices 2000	Faunc	ildenore 1	Digestan.		OFF	-	
E (L3 Hafficare Denne	B Dents 🔘	0 iven fare		likeringe 2			OFF 00:37	43:19 CYCLE THE	
Call Harrison Dentes Desering	R freeds 😜	Bitect face 09.32 rold	Factor	4	1		OFF 00:37	43:19 CYCLE THE	
C 6.3 Institute Descript Descript	R Dents 🕗 Institute Login Drive	Givenilare 03.32 Aut 03.34 Aut	Forense Smither Widewesten Cargoni Da	0 2	1		0FF 00:37 BHPT TRAE	43:19 CYCLE THE	
E 6.3 Institute Descript Testantin Concerne Concerne Concerne	B bents 🔶 Institute Legin Drive On Duty	Direction 09:32 Add 09:34 Add 09:34 Add	Florence Smiller W Annergen Caryon DA. 2 miller 1 Vedge Dr.	4 2 4000075	a s tans		OFF 00:37	43:19 CYCLE THE	
All All Antinan Descript Descript Descript Conservation All Conservation All Conservation	R bents 😳 Sant Spar Legin Driss On Duty Drise	6 (sectore 09-32 Mil 09-34 Mil 09-54 Mil 09-51 Mil 09-52 Mil	Humane Screiser, Kolmerzan Canges Ch. Zonien L'Indep Ch. Zonien L'Indep Ch.	0 0 4000005 4000000	a tanta tanta		0FF 00:37 BHPT TRAE	43:19 CYCLE THE	
 Control <	R trents 📦 Institute Legin On Duty Drive On Duty On Duty	6 () year have 09-32-460 09-34-800 09-54-800 09-52-800 19-25-800	Harmane Screiter / American Canges Cit. Zimiell Volge Ch Zimiell Volge Ch Zimiell Volge Ch	0 0 4000005 4000000 4000507	0 0 10003 10003 10004		0FF 00:37 BHPT TRAE	43:19 CYCLE THE	
All All Antinan Descript Descript Descript Conservation All Conservation All Conservation	R beets O	6 3 years false 09-32 hill 09-34 hill 09-54 hill 09-52 hill 19-25 hill 19-25 hill 19-25 hill 19-25 hill	Kasanin Leniser Menerasa Cargon Ca 2 antin Lindiga Ch 2 antin Chillipa Ch 2 antin Chillipa Ch 2 antin Chill Sunga Ch	4 5 40002055 40005057 4000557 4000557	0 8 12803 12803 12804 12804 12805		0FF 00:37 BHPT TRAE	43:19 CYCLE THE	

TABLE OF CONTENTS

1.	Open Cloud ELD app	<u>3</u>
2.	Login into CloudELD App	<u>4</u>
3.	Home Screen	<u>5</u>
4.	Change Duty Status	<u>6</u>
5.	Personal Conveyance Status	<u>7</u>
6.	Yard Moves Status	<u>7</u>
7.	Driving Mode	<u>8</u>
8.	Insert Duty Status	<u>9</u>
9.	View/Edit Duty Status	<u>10</u>
10.	HOS Violations	<u>11</u>
11.	Co-Driver Login	<u>12</u>
12.	Requested Motor Carrier Edits	<u>13</u>
13.	Unidentified Events	<u>13</u>
14.	Form	<u>14</u>
15.	DVIR	<u>15</u>
16.	Certify Log	<u>17</u>
17.	DOT Inspection Mode	<u>18</u>
18.	Data Transfer	<u>19</u>



Tap on the CloudELD icon to open app



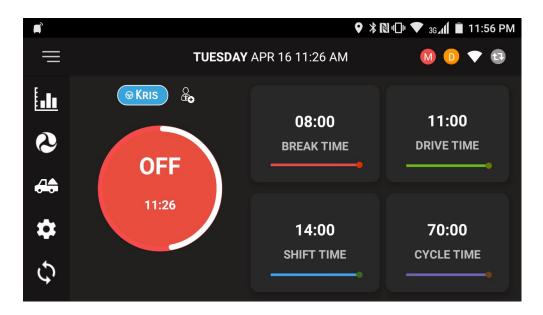
2. Login into CloudELD App

Log in with the credentials provided by your motor carrier.

		* № "□" 🕈	3G ₄1Ì I 6:49 PM
		Cloud ELD	▼ 🔂
		A COMPLETE SOLUTION USER NAME	
	°	kris	
	⋳	PASSWORD	
·		Forgot Password?	
		LOG IN	

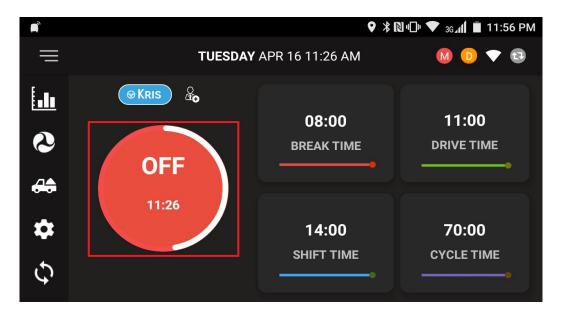
😂 3. Home Screen

Home screen shows current duty status in the main circle and next break, driver time, shift time and total cycle time left.



🛋 4. Change Duty Status

To change duty Status, Tap on the current status circle in home screen which is highlighted in red color.

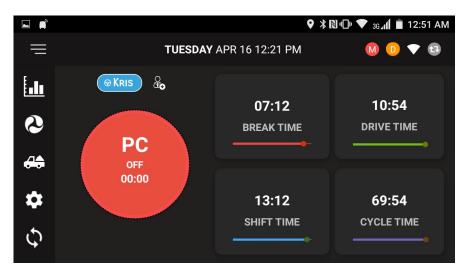


Select the new duty status that you want to change.



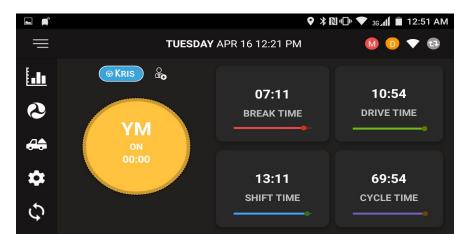
5. Personal Conveyance Status

This is a special driving category that might be provided by your carrier. This duty status counts as Off Duty



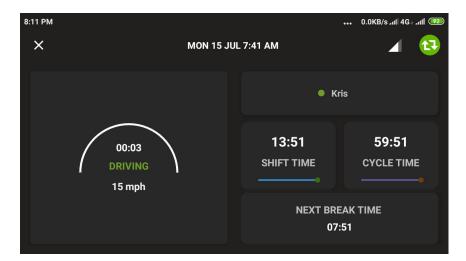
🖆 6. Yard Moves Status

This is a special driving category that might be provided by your carrier for moving material around the yard or via private driveways.

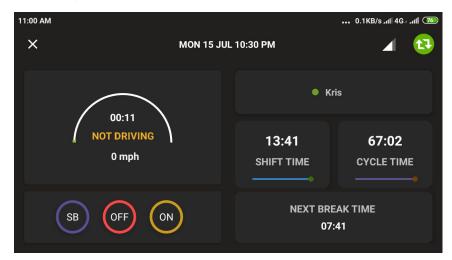


🖅 7.Drive Time Mode

When the vehicle is moving more than 5 mph, the duty status automatically changes to Drive Mode.

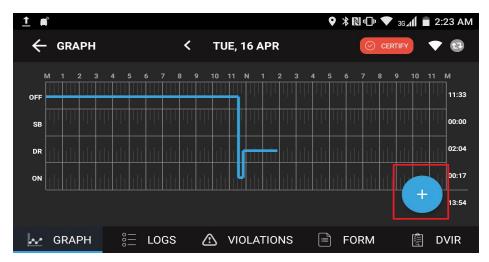


When the vehicle stops, you will get following option to change the duty status.

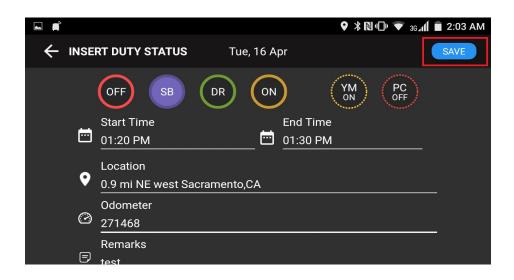


♂ 8.Insert Driver's Duty Status

Click on this Icon in Home screen and in Graph screen, Click on + Icon on the bottom which is highlighted in red color to insert duty state

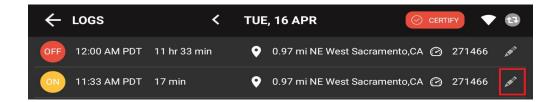


In the following screen select the status and enter Start & End Time and Remarks information.



9. View / Edit Driver's Duty Status

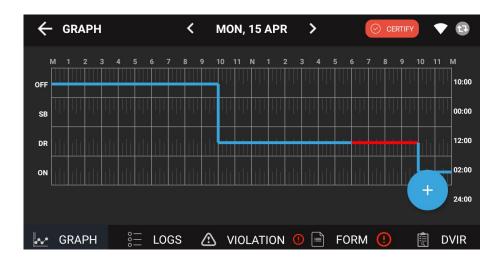
On the Logs screen, click on the edit icon on driver's duty status record.



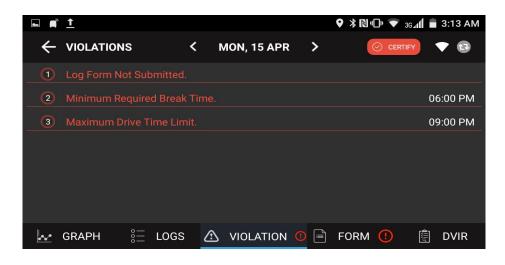
On the edit duty status screen, you can edit start, end time, location, and remarks..

<u>1</u>			� ⊁ № "⊡" 💎 3G⊿1	🛑 2:58 AM
← edit	DUTY STATUS	Tue, 16 Apr		SAVE
	OFF SB Start Time			
•	11:33 AM Location 0.97 mi NE West S	acramento,CA	<u>) AM</u>	
Ø	Odometer 271466			-
Ð	Remarks test			

In Graph screen if any violations will show those HOS in red color.

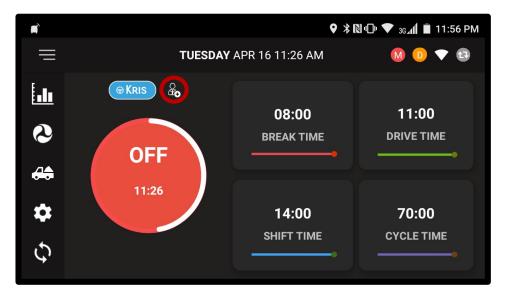


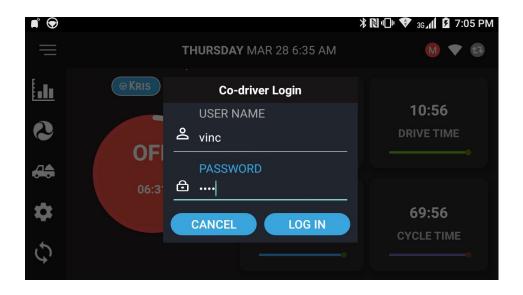
Violation screen will show list of violations for the specific 24 hours period.



11.Co-Driver Login

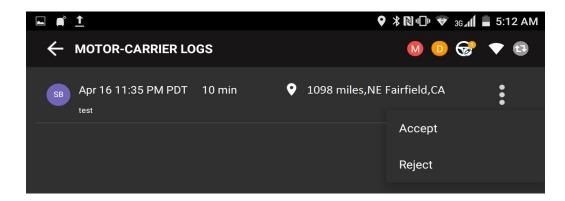
Click on the Co-Driver icon which is marked with red circle below and enter Username and Password provided by carrier





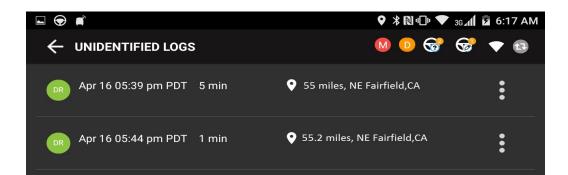
12. Requested Motor Carrier Edits

Any Driver's duty status records edits requested by motor carrier to driver will show on click on right corner of the Home Screen



🖆 13. Unidentified events

Any events created under 'Unidentified' driver profile, on click on this icon in will show all the list of Unidentified events in the device.





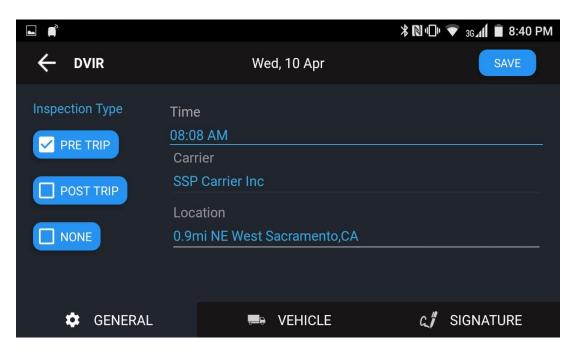
Click on FORM tab to enter all the required information about the trip distance and shipping documents.

			℁ № ս⊡ս 💎 здամ 📋 8:38 PM
← FORM	< WED, 10	APR 📀	CERTIFY SAVE
Driver		Co - Driver	
Kris		Vincent	
Load#		Commodity	
2456		grain	
Origin		Destination	
West Sacramento,CA		San Francisco,	CA
			+
Truck Number Star	rt Odometer	End Odometer	Distance
	GS 🗥 VIOLA	TION 🕕 📄	FORM 👸 DVIR



Click on DVIR Icon on the E Log screen, it will allow you to create Driver Vehicle Inspection Report.

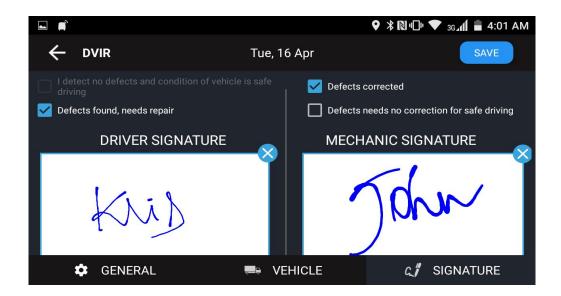
Fill out the following information in General with Inspection Type , Vehicle Tabs and Signature :



If any truck / trailer defect enter under "Vehicle" tab

	🕈 🖹 🕕 🔻 🛪 🖓 🕈 🔿 🖓
← Truck Defects	Submit
Air Compressor Comments	☑
Air lines	
Audio/Visual Equipment	
Battery	

On Signature tab, electronically sign the DVIR Record.



16.Certify Logs

Click on Certify icon to certify electronically all information entered is correct and true.

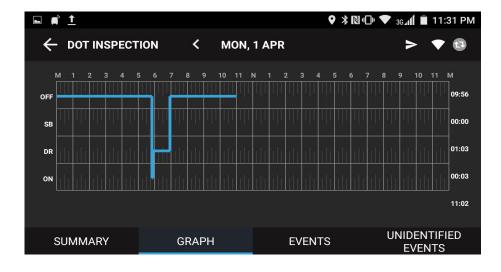
		♥ ≱ № "□" ♥ 36 📶 🖬 4:01 AM
CERTIFY	Tue, 16 Apr	×
	Kij	
	tify that my data entries and my record are true and correct.	d of duty status for this 24-
	<u></u>	CLEAR CERTIFY

17. DOT Inspection Mode

Click on the menu icon on the top left and select DOT

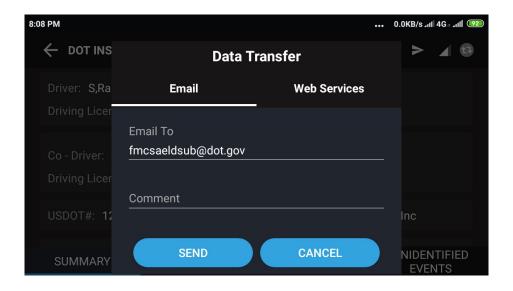
Inspection mode menu. 📀 DOT Inspection Mode

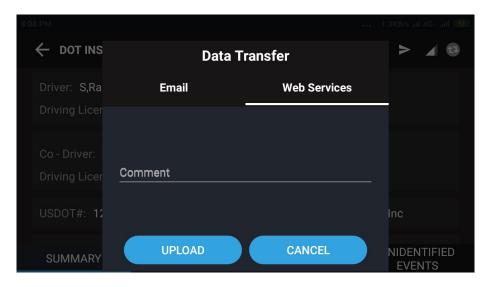
■ 1			♥≵₪⊡	" 🛡 3G⊿ 1	🖹 8:56 PM
	ion <	WED, 10 APR	M	• >	▼ 🔁
Driver: Pittman,Kı	is	Driver ID: kris			
Driving License		DL Issued State	e: AL		
Co - Driver: Herna	indez,Vincent	Co - Driver ID:			
Driving License:		DL Issued State	e: AK		
USDOT#: 123		Carrier Name:	SSP Carr	ier Inc	
SUMMARY	GRAPH	EVENTS			NTIFIED NTS





Click on > icon in DOT Inspection screen on the top right corner to send the output file through email or web services.





19. Data Diagnostic Events

If an inconsistency with data in device, it will show data diagnostic event o icon in home scree, on click it will show all data diagnostic events.

e A		Q >	₿₨"©" ▼ ₃₅₄и ₿ 10):58 PM
		MONDAY APR 22 10:28 AM		
E .	Data Diag	nostic Events	×	
<u>[</u>	NO	Data Diagnostic Type	TIME	
9	1	Engine Sync Data Diag active	10:07 AM	

🖆 20. Malfunctions

If any malfunction in device, on Home Screen top right will appear icon, on click it will show all malfunctions in the device.

		THURSDAY APR 11 3:04 PM	M D 🕈 🕄
E.u.	MalFunctions		×
<u>F</u>	NO	MalFunction Type	TIME
9	1	Time Compliance active	02:33 PM

🖆 21. Settings

It allows you to manage the Driver, Carrier, Cycle Type and Signature as per required.

i) Driver

Here you can update the Driver Phone, Email, Trailer and Turn on/off the day mode.

n <u>†</u>		♥ 券 № "□" 💎 36 / iÍ 📋 8:55 PM
\leftarrow settings		IPR 10 8:25 AM M D 🧒 🔻 🛛 SAVE
First name Kris		Last name Pittman
Phone 5417543010		Email
Driving License		DL Issued State AL
	- CARRIER	🗐 CYCLE TYPES 🥰 SIGNATURE

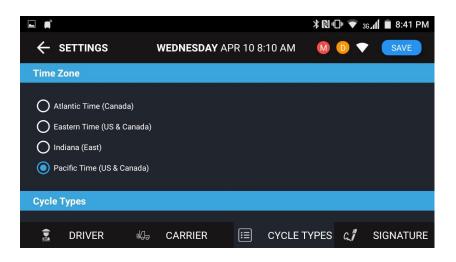
ii) Carrier

It allows you to view all the carrier information.

			≱ 🛯 🖵 🔻	3G ⊿1Í 🔳 8:41 PM
← SETTINGS		PR 10 8:10 AM		SAVE
Carrier Name SSP Carrier Inc				
Carrier Street 345 Atlantic St				
City Roseville		State CA	Zip 9567	8
Home Terminal Street				
👼 DRIVER 🕠	CARRIER	E CYCLE T	YPES ር /	SIGNATURE

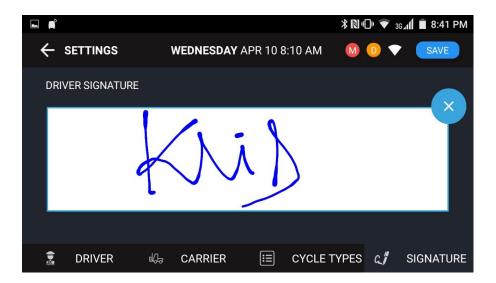
iii)Cycle Type

It allows you to view the Time Zone and Cycle Type after creating the Log Cycle.



iv)Signature

Here the Driver can update the E-Signature and save it.







24

www.cloudeld.com



(916) 945-2894



support@cloudeld.com