
Table of Contents

2	Login/Certification of Records
9	Unassigned Record
10	Inspections
13	Malfunctions/Diagnostics
16	Duty Status/On Duty
17	Duty Status/HOS
19	HOS 7 Day
21	Editing HOS
26	Duty Assignment Troubleshooting
27	Duty Status/Yard Move
28	Duty Status/Sleeper
28	Duty Status/Driving
29	Officer
31	Off Duty/Personal
32	Logging Out
34	Closing Application
35	Additional Support
36	Appendix A: Officer Instructions

Login/Certification of Records



Press on the **PMS ELD** icon.

User Account Control	×	
Do you want to allow this app from an unknown publisher to make changes to your device?		
PMS.ELD.Mobile.exe		
Publisher: Unknown File origin: Hard drive on this computer More details		
Yes No		

Press Yes.

Login/Certification of Records									
Propane Manag	gement System	Current I Electror	Driver	Device	Log In				
Home	Insp	ections							
Vehicle Time Driving Time Until Break Time Left On Duty	Information	G Heading Latitude Longitude	PS Information Unknown 37.080382 -88.635855	Personal	ноѕ				
Time Left Driving Speed Status	0 	Quality	Reading	Yard Move	HOS 7 Day				
Off Duty	On Duty	Sleeper	Driving	Officer	Close				
Version:1.0.6614.1	5186 TeamView	er ID:118212842	21 Brigh	ntness: 40 - +	VNA GPS				

Press Log In.

You do NOT need to select anything from the drop down menu.

Drive	r PIN												
•	1	2	3	4	5	6	7	8	9	0	-	=	<
Tab	q	w	е	r	t	у	u	i	ο	р	[]	\
Сар	а	S	d	f	g	h	j	k	I	;			
Sh	ift	Z	X	С	v	b	n	m		•	1	Sł	hift
	Space												
Ca	Cancel Back Next												

Enter your driver **PIN** and Press **Next**.

	Login/Certification of Records												
Truck	Truck Number												
	1	2	3	4	5	6	7	8	9	0	-	=	<
Tab	q	w	е	r	t	у	u	i	ο	р	[]	\
Сар	а	S	d	f	g	h	j	k	I	;			
Sh	ift	ft z x c v b n				m	,	•	/	Sł	nift		
	Space												
Са	Cancel Back Next												

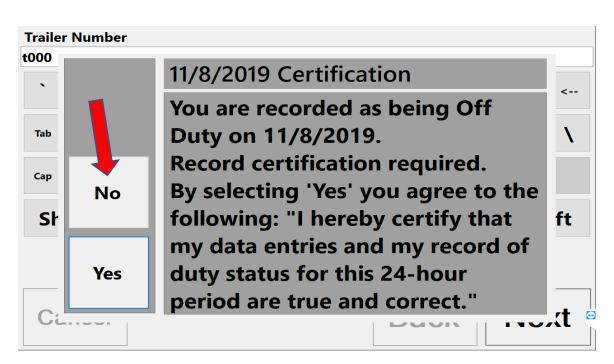
Enter your Truck Number and Press Next.

Trailer Number													
•	1	2	3	4	5	6	7	8	9	0	-	=	<
Tab	q	w	е	r	t	У	u	i	ο	р	[]	١
Сар	а	S	d	f	g	h	j	k		;			
Sh	ift	z	X	С	v	b	n	m	,	•	/	Sh	ift
Space													
Са	Cancel Back Next												

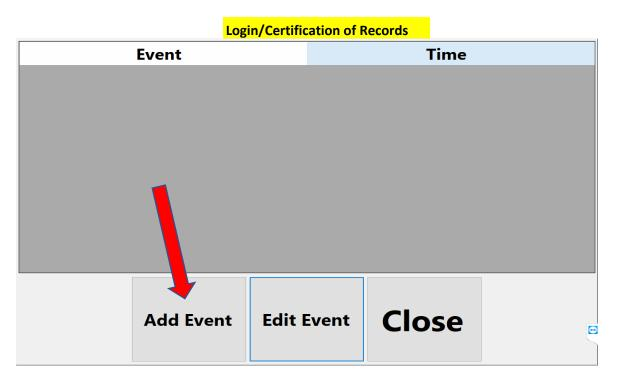
Enter your Trailer Number and Press Next.

		Login/Certification of Records							
Trailer	Number								
t000									
•		11/5/2019 Certification	<						
		You are recorded as being Off	_						
Tab		Duty on 11/5/2019.	Υ.						
Сар		Record certification required.							
	No	By selecting 'Yes' you agree to the							
Sł		following: "I hereby certify that	ft						
		my data entries and my record of							
	Yes	duty status for this 24-hour							
		period are true and correct."							
Li			XI)						

Answer **Yes** or **No** to the posed question. If yes, you can continue logging in. Note: You may have to Press **Yes** multiple times if you have been off duty for multiple days.



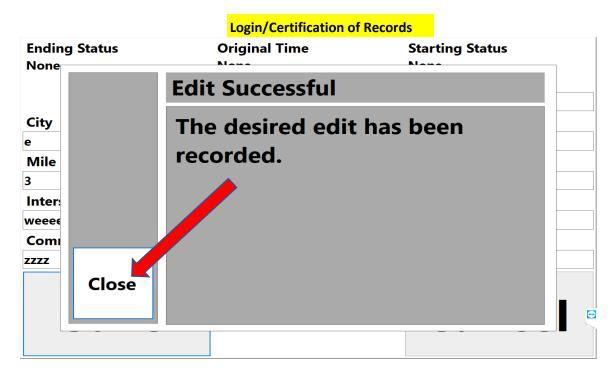
If you select **No** from this screen, you must fill out some additional information.



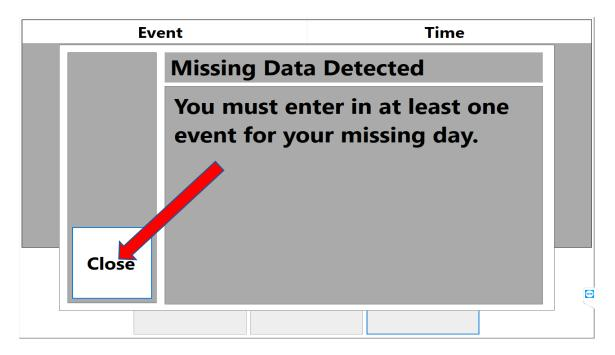
Press Add Event to enter any missing information.

Ending Status None	Original Time None	Starting Status None
None	Time	None New Status
	12:00 AM	Off Duty
City	State	Zip
Mile Marker		
Intersection		
Comment		
Save		Cancel

Fill out the form and when you are finished, Press Save. You will then be returned to the final Login screen.



Once your data entry is recorded, Press Close.



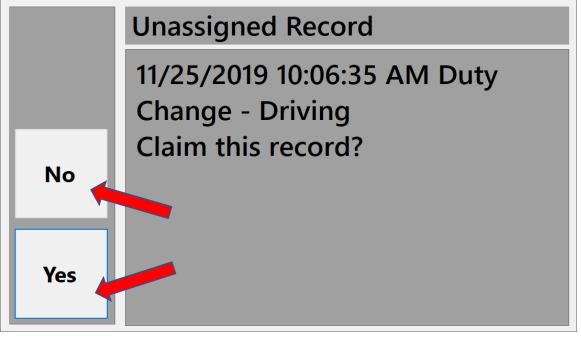
If you did not enter sufficient data, you must Press **Close**, which will take you back to the previous screen.

Login/Certification of Records									
Product - Pleas	se choose the product in the trailer.								
UNNumber NA UN1075 UN1005	Product Description NA Liquefied Petroleum Gas 2.1 Anhydrous Ammonia								
Cancel		Back	Finish						

Select the **Product** you are carrying and Press **Finish**.

Unassigned Record

An **Unassigned Record** prompt may show up next if the truck was driven recently but no driver was logged in. All truck moves must be assigned to a driver.



Press Yes or No.-If you select Yes, then you will claim the previous driving logs.
-If you select No, then the unassigned logs will automatically be
sent to the office and be assigned from there.

If the	office a	ssigns a missing log	to you, y	<mark>ou mus</mark>	t accept	the missing	event(s).	
Date: 1	1/25/201	9			Driver:	Scott Davis		
Original	Original Office Edit							
Duty Status:	Driving	Mile Marker:	Duty Status:	Off Duty	Mile Marke	r:		
Date:	11/25/2019		Date:	11/25/2019				
Time:	10:12 AM	Intersection:	Time:	10:12 AM	Intersection	1:		
City	Paducah		City	Paducah				
State	кү		State	КҮ	Comment:	Mistake		
Zip	42001		Zip	42001				
Declin Canc						, Accept Finish		

Press Accept OR Decline, then press Finish.

		Inspections					
		Current D	river Scot	t Davis	Log Out		
Propane Management Systems Electronic Logging Device							
Home	Insp	ections 🖕					
Vehicle Time Driving Time Until Break Time Left On Duty	e Information Oh Om 8h Om 14h Om	Heading Latitude	S Information Jnknown 37.080459 88.635974	Personal	HOS		
Time Left Driving Speed Status	11h 0m 0 Off Duty	Malfu	Quality Reading Malfunctions (1) Diagnostics (1)		HOS 7 Day		
Off Duty	On Duty	Sleeper	Driving	Officer	Close		
Version:1.0.6614.	15186 TeamView	ver ID:1182128421	B	rightness: 40 - +	VNA GPS		

Press on the Inspections tab.

la pms		Current	Driver	Scott Davis	- Log Out
Propane Managemen		Electro	nic Lo	ogging Device	
Home	Inspe	ctions			
Perform Inspection					
View Inspection					
Version:1.0.6614.15186	TeamViewer	ID:11821284	121	Brightness: 100 - +	+ VNA GPS

Press Perform Inspection.

	Inspections			
Truck & Trailer Inspe	ction			
Brake Lines to Trailer - Truck	Electric Lines to Traile	r - Truck	Drive Line - Truck	^
Coupling Devices - Truck	🗆 Tires, Wheels, Rims - T	ruck	Suspension System - Truck	
🗆 Body - Truck	Glass - Truck		Exhaust - Truck	
Frame Assembly - Truck	Fuel System - Truck		Cooling System - Truck	
Engine - Truck	Leaks - Truck		Head Lights - Truck	
Tail Lights - Truck	🗆 Stop Turn Lights - Tru	uck	Clearance Marker Lights - Truck	
Reflectors - Truck	Air Pressure Warning	Device - Truck	Oil Pressure - Truck	
Ammeter - Truck	🗆 Horn - Truck		Windshield Wipers - Truck	
Parking Brakes - Truck	Clutch - Truck		Transmission - Truck	
Rear Vission Mirror - Truck	🔶 🗆 Steering - Truck		Service Brakes - Truck	
Speedometer - Truck	Other Items - Truck		Reflective Triangles - Truck	
Fire Extinguisher - Truck	🗆 Flags, Fusees, Fuses, S	pare Bulbs - Truc	k 🛛 Tire Chains - Truck	~
		Signature l	Name : Scott Davis	
Satisfactory	Non-Satisfactory			
	Save	Can	cel	

Press **Satisfactory**. Doing so will check-mark all the above boxes.

You may then **unselect** any boxes that are not satisfactory.

Sign in the box and Press Save.

Note: if you Press **Non-Satisfactory**, the truck cannot be driven.

Propane Management				Scott Davi ogging Dev		Log Out
Home	Inspe	ctions				
Perform Inspection	Inspection Inspection Inspection	า - 11/14,	/2019	9:10 AM		
View Inspection						
Version: 1.0.6614.15186	TeamViewer	ID:11821284	121	Brightness:	100 - +	VNA GPS

If you would like to view any previous inspections, **select** it from the list Press **View Inspection**.

		Inspections				
		Current Dr	iver	Scott Davis	~	Log Out
Propane Managemen		Electroni	ic Lo	gging Devi	ce	
Home	Inspec	tions				
Perform Inspection	spection	n - 11/14/20 n - 11/14/20 n - 11/14/20	019 9	9:10 AM		
View Inspection		• 				
Version:1.0.6614.15186	TeamViewer	ID:1182128421		Brightness: 10	- +	VNA GPS

Press on the Home tab to return to the Home Screen.

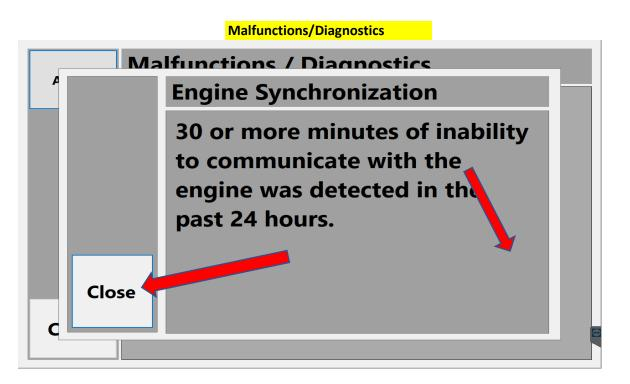
		Malfunctio	ns/Dia	gnostics		
		Current	Driver	Scott D	Davis	· Log Out
	gement System		nic Lo	ogging l	Device	
Home	Insp	oections				
Vehicle Time Driving Time Until Break Time Left On Duty Time Left Driving	e Information Oh 6m <mark>Oh 0m</mark> Oh 0m	Heading Latitude Longitude Quality	5PS Inform Unknow 37.08046 -88.6359	n 50	Personal	ноѕ
Speed Status	10h 54m 0 On Duty	<u>Mal</u>		<u>ions (1)</u> tics (2)	Yard Move	HOS 7 Day
Off Duty	On Duty	Sleeper	D	riving	Officer	Close
Version:1.0.6614.	15186 TeamView	ver ID:11821284	21	Brigh	itness: 40 - +	VNA GPS

If any Malfunctions or Diagnostics exist, they will appear on this screen.

Press on "Malfunctions" or "Diagnostics" to read the details of each.

About	Malfunctions / Diagnostics					
	Detection Time	Туре	Description			
	11/13/2019 10:03 AM	Malfunction	Engine Synchronization Compliance			
	11/7/2019 2:29 PM	Diagnostic	Engine Synchronization Data			
Close						

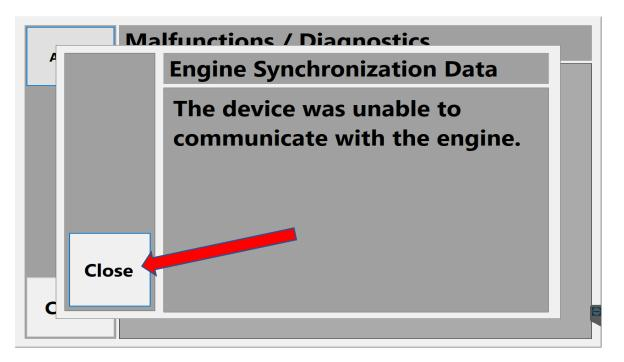
Press on any "Malfunction" or "Diagnostic" line to view the details of each. For a complete list of Data Diagnostic / Malfunction Events, please see the last page of the ELD manual.



This screen shows any Malfunctions that are present.

Press **Close** to return to the home screen.

If a Malfunction occurs over an extended period of time and paper logs must be used, then a written notice of the Malfunction must be provided and turned in to the main office within 8 days.



This screen shows any diagnostics that are present. Press **Close** to return to the home screen.

Diagnostic	s/Malfunctions	Will the Diagnostic
Diagnostic Events	Actions Required	clear automatically?
Power Data	Turn on tablet before you start	Yes, if power is restored.
(ex. ELD does not record the engine	the truck engine	
turning on or off in the past 24 hours)		
Engine Syncronization Data	Plug in VNA cord	Yes, if VNA communicates with
(ex. VNA could be unplugged or defective	2)	the ELD.
Missing Required Data Elements	Edit any past events that are	Yes, once no past events are
(ex. a data entry must include either	highlighted in red	missing data.
1. city, state, and zip code OR		
2. mile marker and intersection)		
Data Transfer	Call PMS	No, the issue must be resolved
(ex. The "Officer" function is not working)		by PMS
Unidentified Driving Records	Claim any unlogged driving time	Yes
(ex. The truck was driven without a	OR reject the driving time and it	
driver being logged in)	will be assigned by the home	
	office	
		Will the Malfunction
<u>Malfunction Events</u>	Actions Required	clear automatically?
Power Compliance	Check power cord	Yes, if power is restored and
(ex. 30+ minutes of engine hours has		is fully functional for 24 hours
accumulated without the tablet being	*Call home office if power does	
turned on)	not restore or if problem persists	
Engine Syncronization Compliance	Check VNA cord	Yes, if VNA communicates with
(ex. VNA could be unplugged or defective)		the ELD
	*Call home office if problem	
Timing Compliance	persists	No , the timing function
(ex. The tablet and server are showing	Call PMS	between the server and ELD
different clock times)		must be resolved by the home
		office
Positioning Compliance	Check external GPS unit on ELD	Yes, if the GPS is fully
(ex. The truck was moved while the	unit to make sure it has power	functional for 24 hours
ELD was turned off and it could not	and is plugged into the tablet	
register the movement)		
	*Call home office if the problem	
	persists	
Data Recording Compliance	Call home office	No, the issue must be
(ex. There is a problem with the ELD		resolved by the home office
recording and storing data on the tablet)		
Data Transfer Compliance	Call home office	No, the issue must be
(ex. the "Officer" function is not working		resolved by the home office
and has failed multiple times)		

		Duty Status/	On Duty		
Propane Manag	gement Systems		river Scott D		 Log Out
Home	Insp	tions			
Vehicle Time Driving Time Until Break Time Left On Duty Time Left Driving Speed Status	e Information Oh 6m Oh 0m Oh 0m 10h 54m O On Duty	Heading Latitude Longitude Quality Maift	S Information Unknown 37.080460 -88.635952 Reading Unctions (1) Inostics (2)	Personal Yard Move	HOS HOS 7 Day
Off Duty	On Duty	Sleeper	Driving	Officer	Close
Version:1.0.6614.1	Version:1.0.6614.15186 TeamViewer ID:1182128421 Brightness: 40 - + VNA GPS				

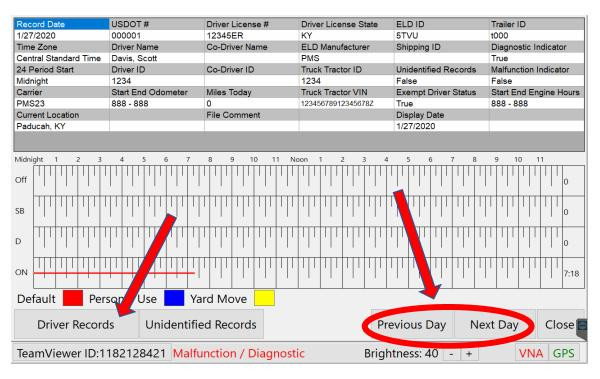
Press On Duty.

	gement Systems	Current Driver Scott Davis Log Electronic Logging Device			
Home	Inspe	ections			
Vehicle Time Driving Time Until Break Time Left On Duty Time Left Driving Speed Status	e Information Oh 0m Oh 0m Oh 0m 10h 54m O On Duty	Latitude Longitude Quality Malfu	5 Information Jnknown 17.080460 88.635952 Reading Junctions (1) Inostics (2)	Personal Yard Move	HOS HOS 7 Day
Off Duty	On Duty	Sleeper	Driving	Officer	Close
Version:1.0.6614.1	15186 TeamViewe	er ID:1182128421	Brigh	tness: 40 - +	VNA GPS

The "Time Until Break" field has been highlighted to show your time remaining until a break is required if there is less than one hour remaining.

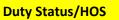
		Duty Statu	s/HOS		
Propane Mana	gement Syste		Driver Scott E		Log Out
Home		spections			
Vehicle Time Driving Time Until Break Time Left On Duty Time Left Driving Speed Status	e Information Oh 6m Oh 0m Oh 0m 10h 54m O On Duty	Heading Latitude Longitude Quality Mal	PS Information Unknown 37.080460 -88.635952 Reading functions (1) agnostics (2)	Personal Yard Move	HOS HOS 7 Day
Off Duty	On Duty	Sleeper	Driving	Officer	Close
Version:1.0.6614.	15186 TeamVi	ewer ID:11821284	21 Brigh	ntness: 40 - +	VNA GPS

Press on HOS to review your current Hours of Service.



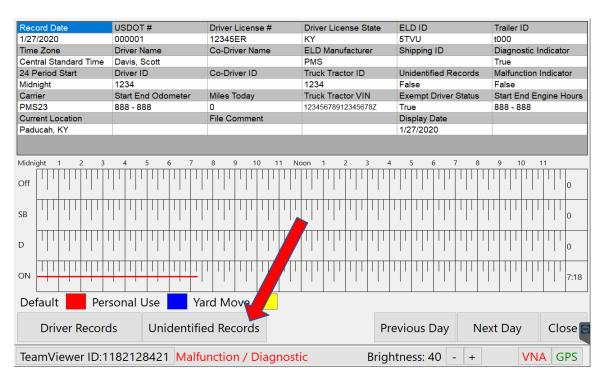
On the HOS screen you can see your current day's Off Duty, Personal, Driving, and On Duty recorded times.

To Navigate between days, you can Press the **Previous Day** or **Next Day** buttons. To view driving records, Press **Driver Records**.



Date: 1/27/2		O dama tan	En el Harris	Frank Trans (Chatras	Quinin
Time	Location	n Odometer	Eng. Hours	Event Type/Status	Origin
:22 AM	Paducah, KY	0	0	Off Duty	Automatic
:48 AM	Paducah, KY	0	0	Malf: E	Automatic
48 AM	Paducah, KY	0	0	On Duty	Automatic
49 AM	Paducah, KY	0	0	Driving	Automatic
53 AM	Paducah, KY	0	0	Diag: 1	Automatic
00 AM	Paducah, KY	0	0	On Duty	Automatic
					Close

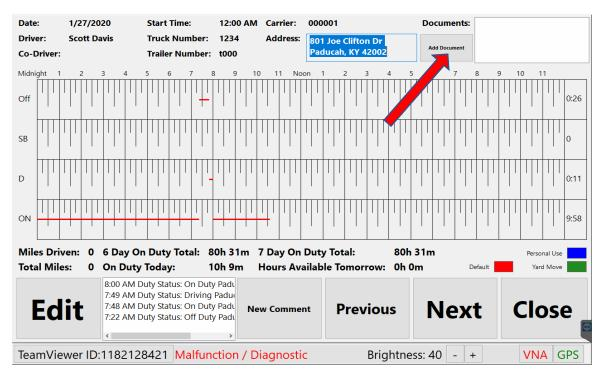
To exit this screen, Press **Close**. You will be returned to the HOS screen. Note: Any edits to driver records must be done from the HOS 7 Day screen.



To view Unidentifed Records, Press the **Unidentified Records** button. Note: Any unidentifed records will be assigned by the office, so this feature is for viewing only. To return from the Unidentifed Records screen, Press **Close**.

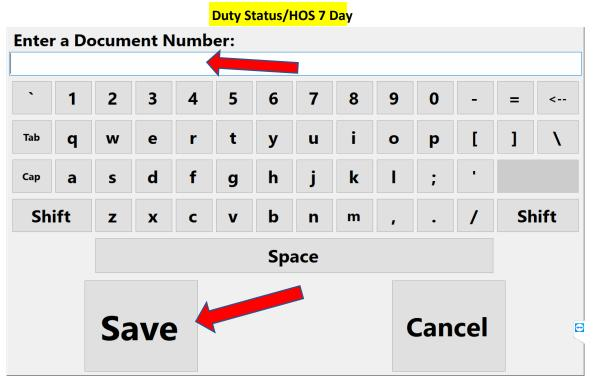
			Duty Statu	is/HOS :	<mark>7 Da</mark> y		
le la		15			Scott D ogging I		 Log Out
Propane Mana	gemen	-	ctions		·99…9		
Vehicle Time Driving Time Until Break Time Left On Duty Time Left Driving Speed Status	e Informa Oh 6m Oh 0m Oh 0m 10h 54m On Duty		Heading Latitude Longitude Quality		n 50	Personal Yard Move	HOS HOS 7 Day
Off Duty		Dn uty	Sleeper	D	riving	Officer	Close
Version:1.0.6614.	15186	TeamViewer	ID:11821284	121	Brigh	tness: 40 - +	VNA GPS

Press on HOS 7 Day.

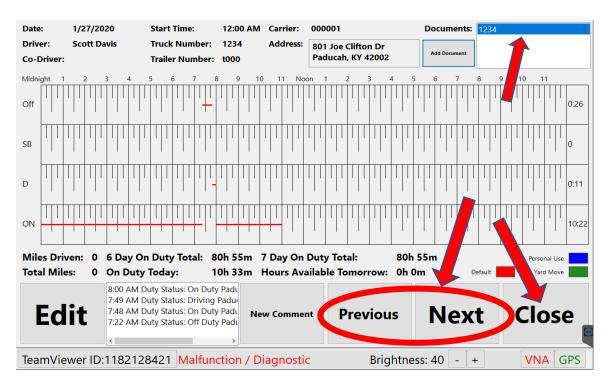


On the HOS screen you can see your current day's Off Duty, Personal, Driving, and On Duty recorded times.

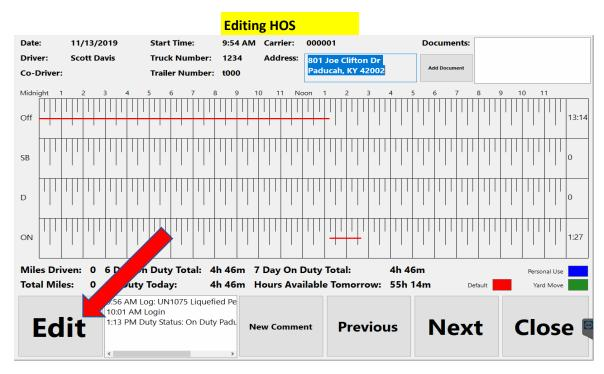
To add a document (ex. BOL), Press the Add Document button.



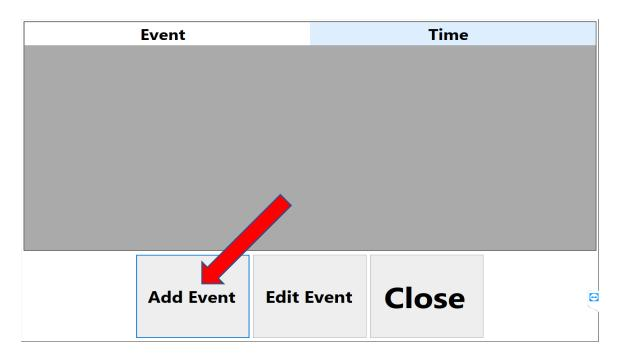
Enter a document number and Press Save. You will be returned to the HOS 7 Day Page.



Notice the Document number you just entered is now visible in the top right box. To Navigate between days, you can Press the **Previous Day** or **Next Day** buttons. Press **Close** to return to the Home Screen.



If an event must be added or edited, Press the Edit button.

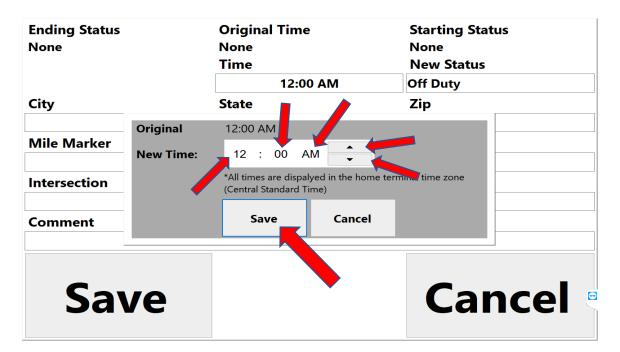


To create an event, Press Add Event.

Note: If you missed a previous punch, you will need to add the punch here. If you missed an entire shift, you will need to add two events: one for the opening punch and another event for a closing punch.

	Editing HOS	
Ending Status	Original Time	Starting Status
None	None	None
	Time	New Status
	12:00 AM	Off Duty
City	State	Zip
Mile Marker		
Intersection		
Comment		
Save		Cancel

Press the field located under Time.



Press the Hour, Minute, and AM/PM fields to select and use the arrows on the right to adjust the time.

Press Save when finished and it will return you to the previous screen.

	Editing HOS	
Ending Status	Original Time	Starting Status
None	None	None
	Time	New Status
	12:00 AM	Off Duty
City	State	Zip 🔨
Mile Marker		\
Intersection		
Comment		
Save		Cancel

Press the field located under New Status (this field defaults to "Off Duty").

Ending Status None	Original Time None Time	Starting Status None New Status			
Please select a ne Off Duty	ew duty status:				
Off Duty	On Duty	Sleeper	Driving		
	Save	Cancel			
Save			ancel		

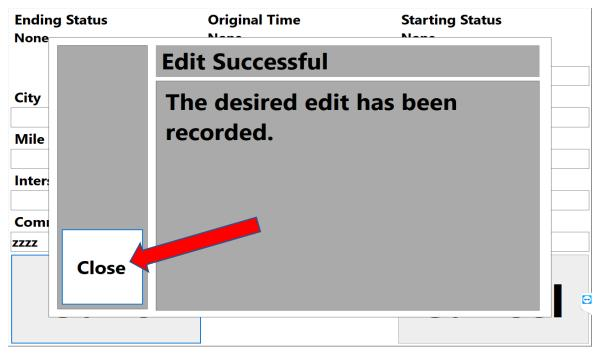
Once the desired New Duty Status is selected, Press Save.

You will be returned to the previous screen.

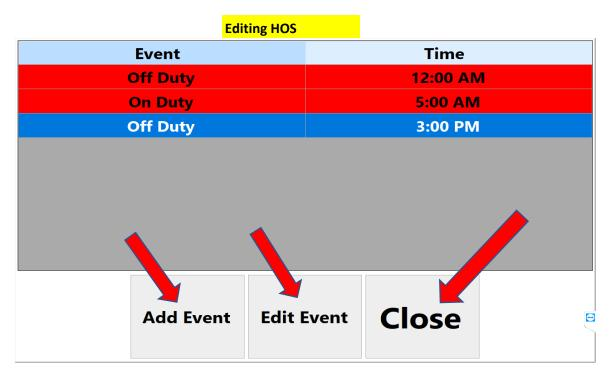
	Editing HOS	
Ending Status	Original Time	Starting Status
None	None	None
	Time	New Status
	12:00 AM	Off Duty
City	State	Zip
Mile Marker		
Intersection		
Comment		
Save 🖣		Cancel

Press **Save** when finished.

Note: The Time and New Status default to 12:00 AM and Off Duty, so remember to change those if necessary. Also, a comment is needed or it won't let you save.



This is the confirmation screen that approves your event change. Press **Close**. Press **Close**.



From this page you will be able to see all of your added events.

You may choose to Add Event or Edit Event (only if needed).

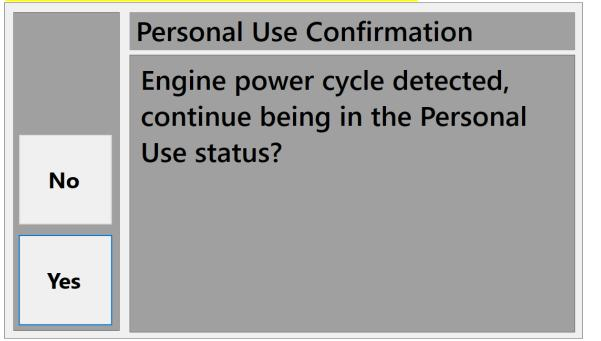
Press **Close** to return to the home screen.

Note: If you missed an entire shift, you will need to add two events: one for the opening punch and another event for a closing punch.

Duty Assignment Troubleshooting

Duty Assignment Troubleshooting

If you are on "**Personal**" time and turn the <u>engine off</u>, when you turn the <u>engine</u> <u>back on</u> you will be asked if you are still on "**Personal**" time. (Answer Yes or No) Note: If you Press No, you will still be "Off Duty".



***Automatic Switching of Duties May Occur if:

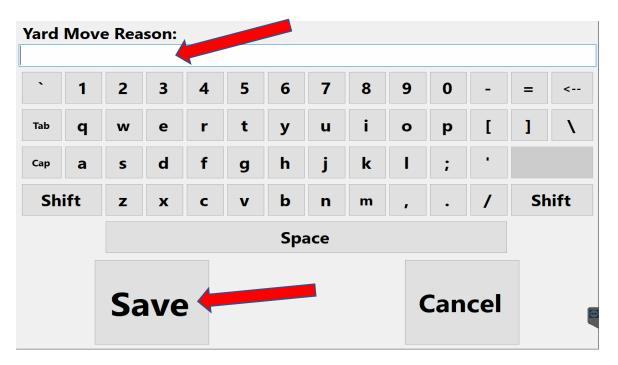
- 1. You exceed <u>5 mph</u> (will change from "On Duty" to "Driving")
- You are unmoved for <u>5 minutes</u>, you will be asked if you are still driving.
 If you answer Yes, then your duty will remain "Driving".
 - If you answer **No**, then your duty will change from "**Driving**" to "**On Duty**" If you do not answer the prompt within 1 minute, your duty will be automatically changed from "**Driving**" to "**On Duty**".

Note: Once your status is set to "Driving", you must come to a complete stop for <u>3 seconds</u> before you can change your status.

Duty Status/Yard Move

Propane Mana				Scott E		 Log Out
Home	h	nspec	tions			
Vehicle Time Driving Time Until Break Time Left On Duty Time Left Driving Speed Status		Heading Latitude Longitude Quality	n 50	Personal Yard Move	HOS HOS 7 Day	
Off Duty Version:1.0.6614.	On Duty		Sleeper	riving	Officer	Close

Press on Yard Move if you are moving a vehicle within a plant lot. Note: All yard moves must be recorded since the truck computer will record a change in GPS location.



Type in your **Reason** for a Yard Move and Press **Save**.

Note: If you are on "**Yard Move**" and turn the <u>engine off</u>, when you turn the <u>engine back on</u> you will NOT be asked if you are still on "**Yard Move**". Your status will automatically change to "**On Duty**". DutyStatus: Sleeper/Driving

Current Driver Scott Davis

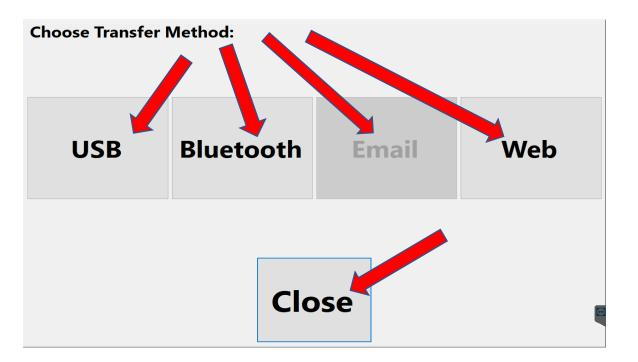
Propane Mana	gement S	5 Systems	Electro	nic Logging De		Log Out
Home		Inspe	ctions			
Vehick Time Driving Time Until Break Time Left On Duty Time Left Driving Speed Status	e Informatio Oh 6m Oh 0m Oh 0m 10h 54m O	n	Heading Latitude Longitude Quality	GPS Information Unknown 37.080460 -88.635952 Reading Ifunctions (1)	Personal Yard	HOS HOS
Off	On Duty On		Dia	agnostics (2)	Move	7 Day
Duty Version:1.0.6614.	Dut	У	Sleeper ID:11821284	Driving 421 Brightne	Officer ess: 40 - +	Close VNA GPS

Press on Sleeper or Driving to record your current status. Note: All changes will be recorded in your HOS log.



Propane Manag			ic Logging [Device	Log Out
Home	Ins	pections			
Vehicle Time Driving	Information	GI	PS Information	_	
Time Until Break	0h 6m	Latitude	Unknown	Personal	ноѕ
Time Left On Duty	Oh Om	Lautude	37.080460		
Time Left Driving	0h 0m	Quality	-88.635952		
Speed	10h 54m		Reading	Yard	цос
Status	0 On Duty	<u>Malf</u>	unctions (1)	HOS	
	on buty	Dia	gnostics (2)	Move	7 Day
Off Duty	On Duty	Sleeper	Driving	Officer	Close
Version:1.0.6614.	15186 TeamVie	wer ID:118212842	1 Bright	tness: 40 - +	VNA GPS

If a DOT Officer wishes to Transfer data, Press **Officer**. Also be prepared to show HOS 7 Day.



Select which method of data transfer the officer requests.

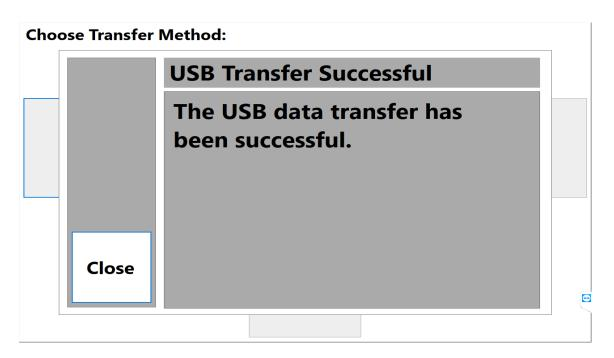
You will be automatically directed to the next page.

You may Press Close to return to the Home screen.

For further "Officer" instructions, refer to appendix A (in the back of the manual). Officer

`	1	2	3	4	5	6	7	8	9	0	-	=	<
Tab	q	w	е	r	t	У	u	i	ο	р	Ι]	\
Сар	а	S	d	f	g	h	j	k	I	;			
Sh	ift	z	x	с	v	b	n	m	,	•	/	Sł	nift
						Spa	ace						
		Sa	ave	•						Can	cel		

Enter a comment for the data transfer and Press Save.



Once your data transfer is confirmed, Press Close.



		Current	Driver SCOTT L	Javis	
Propane Mana	gement Sys	tems Electro	nic Logging	Device	
Home	Ir	nspections			
Vehicle	Information		GPS Information		1
Time Driving	0h 0m	Heading	Unknown		I I
Time Until Break	8h 0m	Latitude	37.080459	Personal	HOS
Time Left On Duty	14h 0m	Longitude	-88.635974		
Time Left Driving	11h 0m	Quality	Reading		
Speed	0	Ma	lfunctions (1)	Yard	HOS
Status	Off Duty				7 Day
		Di	agnostics (1)	Move	
Off Duty	On Duty	Sleeper	Driving	Officer	Close
Version:1.0.6614.	15186 Team ^v	Viewer ID:11821284	421 Brigh	ntness: 40 - +	VNA GPS

Press Off Duty, then Press Personal.

Note: You will not be able to select **Personal** unless you are "Off Duty".

Perso	Personal Use Reason:												
•	1	2	3	4	5	6	7	8	9	0	-	=	<
Tab	q	w	е	r	t	у	u	i	ο	р	Ι]	١
Сар	а	S	d	f	g	h	j	k	I	;	•		
Sh	ift	z	x	с	v	b	n	m	,	•	/	Sł	nift
						Sp	ace						
	Save												

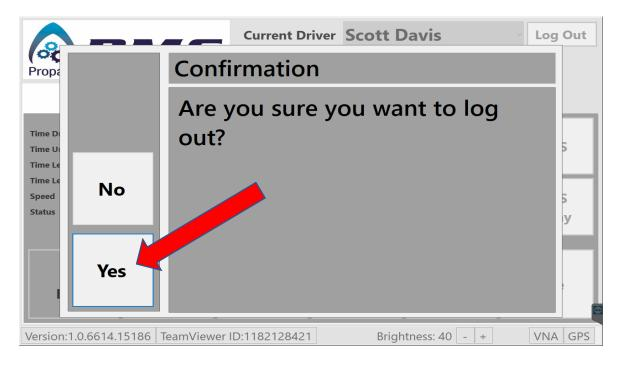
Type in a reason for your Personal time and Press Save.



		Current	Scott L	Javis	
Propane Manag	gement Syster	ns Electro	nic Logging	Device	
Home	Ins	pections			
Vehicle	Information	G	iPS Information		
Time Driving	0h 0m	Heading	Unknown		
Time Until Break	8h 0m	Latitude	37.080459	Personal	HOS
Time Left On Duty	14h 0m	Longitude	-88.635974		
Time Left Driving	11h 0m	Quality	Reading		
Speed	0	Mal	functions (1)	Yard	HOS
Status	Off Duty			Move	7 Day
		Dia	gnostics (1)	WOVE	Toay
			_	_	_
Off Duty	On Duty	Sleeper	Driving	Officer	Close
Version:1.0.6614.1	5186 TeamVie	wer ID:11821284	21 Brigh	ntness: 40 - +	VNA GPS

Press Log Out.

Note: You must be "Off Duty" to be able to select "Log Out".



Press Yes.

Note: Once you log out, data will begin to upload to the server. Make sure you have a good Wifi signal or else the upload may get disrupted.





Press Yes.



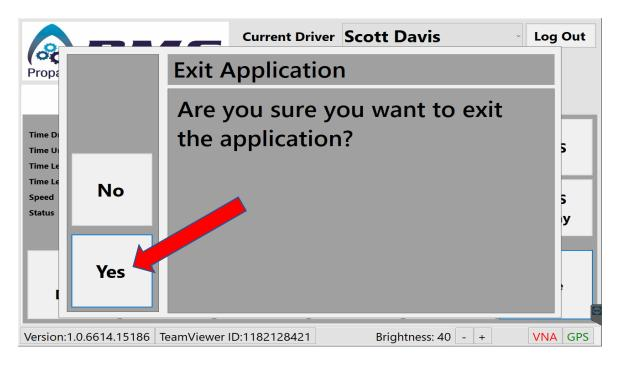
Closing Application

Current Driver

Loa In

Propane Manag	gement Sy	5 /stems	Electro	nic Logging I	Device	
Home		Inspec	ctions			
Vehicle Time Driving Time Until Break Time Left On Duty Time Left Driving Speed Status	e Information Oh Om 8h Om 14h Om 11h Om 0 Off Duty		Heading Latitude Longitude Quality Ma	PS Information Unknown 37.080459 -88.635974 Reading functions (1) agnostics (2)	Personal Yard Move	HOS HOS 7 Day
Off Duty	On Duty	/	Sleeper	Driving	Officer	Close
Version:1.0.6614.1	15186 Tear	mViewer	ID:11821284	21 Brigh	tness: 40 - +	VNA GPS

Press Close.



Press Yes.



Rropane Manag	gement System		ic Logging		Log Out
Vehicle Time Driving Time Until Break Time Left On Duty	e Information Oh Om 8h Om 14h Om	Heading	S Information Unknown 37.080459 -88.635974	Personal	ноѕ
Time Left Driving Speed Status	11h 0m 0 On Duty	11h 0m Quality Rei 0 Malful		Yard Move	HOS 7 Day
Off Duty	On Duty	Sleeper	Driving	Officer	Close
Version:1.0.6614.7	15186 TeamView	er ID:118212842	1 Brigh	ntness: 40 - +	VNA GPS

For Additional Support, Press the **PMS icon** in the top left of the Home Screen.

			Current Driver	Warren Van	Wyck 🧳	Log Out
Propane H	Releas Notes	9	yright (c) Propane I	.ELD.Mobile Management Systems Support 5.354.1717	ELLC 2018	
Time Until Bi Time Left On Time Left Dri Speed Status	Setting	s				-IOS -IOS Day
Off Dut	Close					ose
Version:1.0.6614.15186 TeamViewer ID:1182128421			:1182128421	Brightness: 40	- +	VNA GPS

For Additional Support, Call the phone number listed.

Appendix A: Officer Instructions

If you are pulled over by a DOT officer, you may transfer data in 3 ways using the "**Officer**" button. The instructions for each are listed below:

<u>USB</u>

1. Insert the flash drive into the USB port of the tablet. (The flash drive is provided by the DOT officer)

- 2. Press the **USB** button.
- 3. A screen will pop up that will verify that the data transfer was successful.

Bluetooth

1. Press the **Bluetooth** button

2. Press "Add Bluetooth	Settings		- 0 ×
or other device"		Bluetooth & other devices	Turn on Bluetooth even faster
3. In the following pop-up	Find a setting Devices	Add Bluetooth or other device Bluetooth	To turn on Bluetooth even laster opening Settings, open action center, and then select the Bluetooth icon. Do the same to turn
box, when asked which	 Bluetooth & other devices 日 Printers & scanners 	On Now discoverable as "DESKTOP-VLAEP83"	it off when you want. Get more info about Bluetooth
type of device you want	() Mouse	Other devices	Related settings Devices and printers
to add, press "Bluetooth".	III Typing	Serial Adapter Paired	Sound settings
(It will be the top option)	Pen & Windows Ink AutoPlay	Show notifications to connect using Swift Pair When selected, you can connect to supported Bluetooth devices	Display settings More Bluetooth options
4. Select the device you	☐ USB	quickly when they're close by and in pairing mode.	
wish to pair to from the		Download over metered connections	Have a question?
•		To help prevent extra charges, keep this off so device software (drivers, info, and apps) for new devices won't download while	Fixing Bluetooth connections Reinstalling Bluetooth drivers
list (the DOT officer will		you're on metered Internet connections.	
know which one).			Get help
			Make Windows better Give us feedback

<u>Web</u>

1. Press the Web button

2. A screen will pop up that will verify that the data transfer was successful.

Note: You must have internet access for this function to work